

Model Specifications for Construction Waste Reduction, Reuse, and Recycling

Prepared by

Triangle J Council of Governments Judith E. Kincaid, J.D., Project Manager

> Design Harmony Architects Cheryl Walker, AIA

> > Abacot Architecture Greg Flynn, AIA

With funding from U.S. Environmental Protection Agency, Region IV

> Published by Triangle J Council of Governments P.O. Box 12276 Research Triangle Park NC 27709 (919) 549-0551

> > July 1995



Printed on 50% recycled, 20% post consumer paper.



.

- Acknowledgments -

This document is a publication of Triangle J Council of Governments. It was authored by

Judith E. Kincaid, J.D., Solid Waste Planner, Triangle J Council of Governments; Cheryl Walker, AIA, Design Harmony, Raleigh, North Carolina; Greg Flynn, AIA, Abacot Architecture, Raleigh, North Carolina.

The authors greatly appreciate the valuable comments of the many people who contributed to or reviewed drafts of this document. These people include the following, whose names and affiliations appear for identification purposes only and do not imply either endorsement or responsibility for errors or omissions:

E. Wayne Baker, Jr., City of Raleigh Dan Barutio, Metric Constructors Keith L. Beasley, PE, Massachusetts Port Authority Glenn P. Blackley, General Services Administration, County of Wake James H. Boniface, AIA, Freeman/White Architects William Browning, Rocky Mountain Institute David O. Bullock, AIA, State Construction Office, State of North Carolina Tommy Cahoon, Glaxo Inc. Edward S. Chambers, Jr., Facility Management Division, State of North Carolina Henry C. Clegg, Jr., Carolinas Associated General Contractors Mark Davis, U.S. Environmental Protection Agency, Region IV R.A. Diefenderfer, Glaxo Inc. W. Laurence Doxsey, Green Builder Program, City of Austin R.A. Fleischman, Glaxo Inc. Katherine Foote, Office of Waste Reduction, State of North Carolina James Goddard, Metro (Portland) Solid Waste Department Christine O. Hammer, Sustainable Design Resources Kelly M. Ingalls, Integrated Solid Waste Management Office, **City of Los Angeles** Walter Johnson, C.C. Mangum, Inc. Charles J. Kibert, Ph.D., P.E., Center for Construction and Environment, University of Florida John Langdon, AIA, Freeman/White Architects Rick Lantzy, International Business Machines Corp. Pam Winthrop Lauer, Innovative Waste Management Mary Ann Lazarus, AIA, Hellmuth, Obata & Kassabaum, Inc. Lance A. Locklear, Directorate of Public Works and Environment, Fort Bragg Steve Loken, Center for Resourceful Building Technology Chris Long, U.S. Environmental Protection Agency

Doug Longhini, Community Development Services, County of Wake Teresa C. Luther, Phoenix Recycling Corp. Dwight Martell, Cuningham, Hamilton, Quitar Associates Dru Meadows, AIA, CCS, CSI, BSW International Sandra Ford Mendler, Hellmuth, Obata & Kassabaum, Inc. William R. Mincks, School of Architecture, Washington State University Wayne Morris, U.S. Environmental Protection Agency William Munyan, AIA, CSI, Freeman/White Architects William L. O'Brien, Jr., FAIA, O'Brien/Atkins Associates Kathleen O'Brien, O'Brien & Company Lynette Pollari, AIA, Cuningham, Hamilton, Quiter Architects Blair Pollock, Public Works Department, Town of Chapel Hill Jerry A. Putnam, AIA, CCS, CSI, LHB Engineers & Architects Albert S. "Toby" Roberts, AIA, CCS George B. Schramm, III, RA, CDT, CSI Joel Schurke, Waste Reduction Institute for Training and Applications Research Jenifer Seal, Rocky Mountain Institute Ross Spiegel, RA, FCSI, CCS, Michael Shiff & Associates Chris B. Stafford, AIA, Stafford Harris, Inc. Phillip D. Stout, Facilities Design and Construction, County of Wake Bill Sturtevant, International Business Machines Corp. Gerry Sutton, Office of Waste Reduction, State of North Carolina Robert D. Teer, Jr., CFM, Teer Associates Glenn A. Thomas, AIA, Wake County Schools Gail Vittori, Center for Maximum Potential Building Systems Alex Wilson, Environmental Building News Charles T. Wilson, Jr., C.T. Wilson Construction Co. Peter A. Yost, National Association of Home Builders Research Center

Thanks also go to Halbert M. Jones, Jr., AIA, 1993 President of AIA North Carolina, and Mary Beth Powell, Manager of the Solid Waste Reduction Program of the Office of Waste Reduction, North Carolina Department of Environment, Health, and Natural Resources, for support in obtaining funding for developing this WasteSpec. Additional thanks go to Claudia Fulshaw for graphic design.

This document was made possible through a grant from the U.S. Environmental Protection Agency, Region IV.

This document is printed on 50% recycled, 20% post consumer paper.

– Disclaimer –

Although every attempt has been made to provide a comprehensive document of practical use to architects and engineers, there is no guarantee that this document will meet all federal, state, and local statutory and regulatory requirements. Use of any provision contained herein is the sole responsibility of the specifier. Triangle J Council of Governments and its employees, affiliates, and contractors disclaim any and all liability and responsibility to any party for any damages, direct or indirect, resulting from the use or adaptation of this document, including the disk version.

The authors welcome any comments or corrections and request that they be sent to one of the following addresses:

Judy Kincaid Triangle J Council of Governments P.O. Box 12276 Research Triangle Park NC 27709 Phone (919) 558-9343 Fax (919) 549-9390

> Cheryl Walker Design Harmony 16 N. Boylan Avenue Raleigh NC 27603 Phone (919) 755-0300 Fax (919) 755-0028

Greg Flynn Abacot Architecture P.O. Box 6036 Raleigh NC 27628-6036 Phone (919) 829-0249 Fax (919) 829-0249 - Table of Contents -

In locating information in the WasteSpec, note that consecutive page numbers for the entire document are located on the upper outside corner of each page. Specification section and section page numbers are located on the lower outside corner of each page.

No. 1 3 4 5 6 9 10 12 13 14 15 18 19 21 21	No. 00120	
3 4 5 6 9 10 12 13 14 15 18 19 21	00120	 Why a WasteSpec? What the WasteSpec Does What the WasteSpec Does Not Do A Word About Cost Before Beginning: Basic Information About Alternatives for Handling Construction and Demolition Waste Table 1: Hazardous and Potentially Hazardou Materials Used on Construction Sites How to Use the WasteSpec Sample Page Layout About the Disk Version of the WasteSpec CSI-Based Section Format Headings WasteSpec Provisions Documents Supplementary Instructions to Bidders:
3 4 5 6 9 10 12 13 14 15 18 19 21	00120	 What the WasteSpec Does What the WasteSpec Does Not Do A Word About Cost Before Beginning: Basic Information About Alternatives for Handling Construction and Demolition Waste Table 1: Hazardous and Potentially Hazardou Materials Used on Construction Sites How to Use the WasteSpec Sample Page Layout About the Disk Version of the WasteSpec CSI-Based Section Format Headings WasteSpec Provisions Documents Supplementary Instructions to Bidders:
4 5 6 9 10 12 13 14 15 18 19 21	00120	 What the WasteSpec Does Not Do A Word About Cost Before Beginning: Basic Information About Alternatives for Handling Construction and Demolition Waste Table 1: Hazardous and Potentially Hazardou Materials Used on Construction Sites How to Use the WasteSpec Sample Page Layout About the Disk Version of the WasteSpec CSI-Based Section Format Headings WasteSpec Provisions Documents Supplementary Instructions to Bidders:
5 6 9 10 12 13 14 15 18 19 21	00120	 A Word About Cost Before Beginning: Basic Information About Alternatives for Handling Construction and Demolition Waste Table 1: Hazardous and Potentially Hazardou Materials Used on Construction Sites How to Use the WasteSpec Sample Page Layout About the Disk Version of the WasteSpec CSI-Based Section Format Headings WasteSpec Provisions Documents Supplementary Instructions to Bidders:
6 9 10 12 13 14 15 18 19 21	00120	 Before Beginning: Basic Information About Alternatives for Handling Construction and Demolition Waste Table 1: Hazardous and Potentially Hazardou Materials Used on Construction Sites How to Use the WasteSpec Sample Page Layout About the Disk Version of the WasteSpec CSI-Based Section Format Headings WasteSpec Provisions Documents Supplementary Instructions to Bidders:
9 10 12 13 14 15 18 19 21	00120	Alternatives for Handling Construction and Demolition Waste Table 1: Hazardous and Potentially Hazardou Materials Used on Construction Sites How to Use the WasteSpec Sample Page Layout About the Disk Version of the WasteSpec CSI-Based Section Format Headings WasteSpec Provisions Documents Supplementary Instructions to Bidders:
10 12 13 14 15 18 19 21	00120	Materials Used on Construction Sites How to Use the WasteSpec Sample Page Layout About the Disk Version of the WasteSpec CSI-Based Section Format Headings WasteSpec Provisions Documents Supplementary Instructions to Bidders:
12 13 14 15 18 19 21	00120	Sample Page Layout About the Disk Version of the WasteSpec CSI-Based Section Format Headings WasteSpec Provisions Documents Supplementary Instructions to Bidders:
12 13 14 15 18 19 21	00120	Sample Page Layout About the Disk Version of the WasteSpec CSI-Based Section Format Headings WasteSpec Provisions Documents Supplementary Instructions to Bidders:
14 15 18 19 21	00120	About the Disk Version of the WasteSpec CSI-Based Section Format Headings WasteSpec Provisions Documents Supplementary Instructions to Bidders:
15 18 19 21	00120	CSI-Based Section Format Headings WasteSpec Provisions Documents Supplementary Instructions to Bidders:
18 19 21	00120	Documents Supplementary Instructions to Bidders:
18 19 21	00120	Supplementary Instructions to Bidders:
18 19 21	00120	
19 21		Resource Efficiency
21	00800	Supplementary General Conditions
21		Division 1 - General Requirements
	01010	Summary of the Work
01	01030	Alternates, or
21	01031	Recycling Alternates
24	01060	Regulatory Requirements
25	01094	Definitions
27	01200	Project Meetings
29	01300	Submittals
30	01400	Quality Control
32	01500	Construction Facilities and Temporary Control
34	01505	Construction Waste Management
40	01600	Material and Equipment
41	01630	Substitutions
42	0.000	Contract Close-out

Page No.	Section No.	Section Title
43	02000	Division 2 - Sitework
	02050	Demolition
	02060	Building Demolition
	02070	-
	02110	Site Clearing
	02280	Soil Treatment
	02282	Termite Treatment
	02500	0
	02900	Landscaping
49	03000	
		Cast-in-Place Concrete
	03400	Precast Concrete
52	04000	, , , , , , , , , , , , , , , , , , ,
	04200	Unit Masonry
55	05000	
	05120	
	05500	Metal Fabrications
57	06000	
	06100	
	06170	
	06200	1 ,
	06400	
	06500	
	06600	Plastic Fabrications
61	07000	Division 7 - Thermal and Moisture Protection
	07100	Waterproofing
	07200	Insulation
	07300	Shingles and Roofing Tiles
	07400	Manufactured Roofing and Siding
	07500	Membrane Roofing
	07600	Flashing and Sheet Metal
	07900	Joint Sealers
65	08000	Division 8 - Doors and Windows
	08100	
	08200	Wood and Plastic Doors
	08400	Entrances and Storefronts
	08500	Metal Windows
	08600	Wood and Plastic Windows
	08800	Glazing
	08900	Glazed Curtain Walls

0	Section						
No.	No.	Titl	e				
68	09000 Division 9 - Finishes						
•••	09200						
	09250						
	09260	71					
	09300						
	09550						
	09650	0					
	09680	÷.					
	09800						
	09900	Paint	•				
72	10000	Divis	sion 10 - Specialties				
74	11000 Division 11 - Equipment						
	11170	Solid Waste Handling Equipment					
	11400	Food	Service Equipment				
	11450	Residential Equipment					
77	12000	Division 12 - Furnishings					
	12300		afactured Casework				
	12600	Furni	ture and Accessories				
80	13000	Divis	sion 13 - Special Construction				
82	14000	Division 14 - Conveying Systems					
84	15000	Divis	sion 15 - Mechanical				
	15050	Basic Mechanical Materials and Methods					
	15400	Ç					
	15500	Heating, Ventilating, and Air Conditioning					
87	16000	Divis	sion 16 - Electrical				
	16050	Basic	Electrical Materials and Methods				
	Appen	dices					
90	Appen	dix A	Information for Bidders: Preparing				
96	Appen	dix B	Estimates on Recycling State, Provincial, and Puerto Rican Recycling Coordinators				
103	Appen	dix C	Demolition: Examples of Salvageable and Recyclable Materials				
106	Appen	dix D	Sample Waste Management Plan				
	Appendix E		Green Building Resources				

- Why a WasteSpec? -

Architects and engineers face increasing client demand for measures to reduce the amount of waste going to landfills during construction projects. This increased demand is due not only to client desire to cut costs but to client desire to demonstrate corporate responsibility through environmentally sensitive construction and, in some cases, client desire to meet local government waste reduction goals.

The architects and engineers who seek ways to reduce and recycle construction and demolition waste on their projects need specifications to address these measures. The purpose of the WasteSpec is to meet that need by providing architects and engineers with a tool: model specification language addressing waste reduction, reuse, and recycling during construction and demolition.

Construction and demolition waste is a significant portion of the waste going into landfills. Estimates vary, but a commonly accepted estimate is that between 15 and 20% of municipal solid waste comes from construction and demolition projects. Local governments will consequently be focusing more and more attention on encouraging waste reduction opportunities in this sector of the economy.

This local government attention is justified by the fact that a significant portion of construction and demolition waste can be reused or recycled. In Portland, Oregon, 47% of all construction and demolition waste was diverted from landfills in 1993. One example of this was the recycling of 76% of the waste from new construction of a 5,000 square foot restaurant: 61% of the waste was recyclable or reusable wood, 11% was recyclable cardboard, and 4% was recyclable gypsum wallboard. Estimates are that up to 90% of construction and demolition waste is potentially reusable or recyclable, depending upon the type of project and local markets for waste materials.

The potential cost savings achieved by taking advantage of waste reduction and recycling opportunities will vary, depending upon the nature of the particular project and the locale. Architects and engineers can use the WasteSpec to work with owners and contractors in identifying the waste reduction and recycling opportunities that make the most sense on each project. As on all aspects of a project, this type of teamwork on waste management will result in greater likelihood of success in achieving goals. The WasteSpec was the result of the efforts of the 33 members of the Construction and Demolition Waste Task Force of Triangle J Council of Governments in Research Triangle Park, North Carolina. Triangle J Council of Governments is a regional planning organization composed of the county and local governments within a six-county area. The 33 Task Force members represented local architects, developers, Associated General Contractors, subcontractor associations, Home Builders Associations, government solid waste planners and regulators, building inspectors, building supply companies, private recycling companies, and public agencies and private corporations undertaking large building projects in the region. They convened in 1993 to address construction and demolition waste reduction, and they concluded that one of the needs for the region was model specification language that could be adopted by architects and engineers seeking to reduce waste during construction projects.

The Task Force identified the following desirable characteristics of model specification language:

<u>Comprehensiveness</u>. The Task Force wanted language that was tailored to all 16 divisions of the Construction Specifications Institute (CSI) format system for specifications, not just to Division 1 (the General Requirements division). This would ensure that subcontractors were as informed as general contractors concerning the desired waste goals.

Introductory detail. The Task Force wanted model specification language accompanied by background information for the specification writer. This background information would promote understanding of when particular provisions would be relevant and help the specification writer choose the most appropriate language for the local area.

<u>Resources</u>. The Task Force wanted model specification language accompanied by a list of resources for the specification writer who wanted to do further research or who wanted to include specifications to achieve other environmental goals.

The Task Force identified several examples of model specification language developed elsewhere in the nation, but none of these had all of the foregoing desired characteristics. It therefore undertook the creation of this WasteSpec with the financial support of Region IV of the U.S. Environmental Protection Agency. - What the WasteSpec Does -

The WasteSpec provides the specifier with model language to insert into specifications. This model language addresses the following areas:

- use of waste reduction techniques during construction;
- reuse of construction waste material on the construction site;
- salvage of construction and demolition waste material from the construction site for resale or reuse by others;
- return of unused construction material to vendors for credit; and
- recycling of construction and demolition waste by delivering it to other sites for remanufacture into new products.

The WasteSpec is designed to identify for the specification writer those provisions that probably <u>will not</u> add to project cost and those provisions that <u>might</u> or probably <u>will</u> add to project cost. Symbols in the margin provide this information for the specification writer. The WasteSpec also contains provisions designed to allow the owner to choose to receive information from bidders on any anticipated additional cost associated with recycling, so that the owner can then decide whether or not to incur any such additional cost.

Furthermore, the WasteSpec gives the specification writer the option of requiring the contractor to report the actual cost difference due to recycling versus disposal during the course of the project. This information is valuable to owners who are new to recycling and will enable such owners to make better informed choices among alternative specifications in the future. Keeping records on this cost difference will also enable the contractor to prepare better informed and more accurate bids in the future.

The specifier can pick and choose among WasteSpec provisions depending upon the nature and budget of the particular project and the characteristics of the particular local community. For some projects, most of the WasteSpec provisions will be appropriate; for other projects, only some of the provisions will be appropriate. On every project, however, the specifier will find at least some of the WasteSpec provisions to be relevant.

– What the WasteSpec Does <u>Not</u> Do –

The WasteSpec does not directly address the following environmental goals relevant to construction projects:

- use of alternative building materials (i.e., materials with recycled content or materials that have been salvaged from offsite);
- energy efficiency;
- indoor air quality;
- water conservation and quality; or
- design-stage waste reduction measures (which have enormous potential for reducing waste).

There are other sources of model specification language either already developed or in the development stage that address these goals. It was not the intent of the authors of the WasteSpec to duplicate the work already being done in these other areas. Sources of information and sources of model specification language concerning some of the above topics will be found in Appendix E.

- A Word About Cost -

Some of the provisions in the WasteSpec require extra attention to waste aspects of a project and more reporting by the contractor, and thus will result in some added expense at certain stages of a project. This added expense will, however, be offset in many cases by reduced waste disposal costs. Furthermore, owners and contractors with a continuing series of construction projects will find that the cost of implementing any waste reduction and recycling measures will decrease over time due to the following:

- the experience of construction management and laborers with new procedures;
- the additional market opportunities that will arise due to the increased supply of collected recyclable and salvageable construction and demolition materials in the local area; and
- in some cases, the offsetting cost savings due to cleaner and safer sites, fewer accidents, and lower workers' compensation premiums.

It may be worth incurring a small additional cost initially in order to stimulate new on-site procedures and new local markets that may produce cost savings for the owner or contractor on future projects. - Before Beginning: -

Basic Information About Alternatives for Handling Construction and Demolition Waste

The importance of tipping fees

The higher the local landfill tipping fee, the more local alternatives to landfilling construction and demolition waste will exist. More specifically, in areas where the tipping fee is \$50 or more per ton, there will more likely be many such alternatives.

In many local areas, separate landfill tipping fees have been established for clean or separated construction and demolition material. For example, in Orange County, North Carolina, the tipping fee in 1995 for mixed construction and demolition waste at the municipal solid waste landfill was \$25 per ton; the tipping fee for clean dimensional lumber was \$5 per ton. It is important to be familiar with these economic variables.

To find out the local municipal solid waste landfill tipping fee and any special tipping fee for construction and demolition waste, call the county landfill or solid waste management department.

Getting familiar with local recycling options

Many of the specifications contained in the WasteSpec cost nothing (or very little) to implement and are, therefore, appropriate for most construction projects. Other specifications, however, are only appropriate depending upon local markets for recycled construction and demolition waste. The specification writer should get a sense of these local markets in order to choose specifications relevant to the local situation. For example, there are certain materials that can be recycled on most projects, such as cardboard, clean dimensional lumber, beverage containers, land clearing debris, concrete, bricks, concrete masonry units, asphalt, and metal. Additional materials for which markets exist in some areas include drywall, plastic buckets, plastic sheeting, carpet and carpet pad trim, paint, asphalt roofing shingles, vinyl siding trim, and rigid foam insulation.

Good sources of information regarding local markets for these materials are the following:

- the county recycling coordinator;
- the county solid waste management department;

- the local recycling center;
- the state recycling coordinator; and
- private recycling and hauling companies.

A list of the state, provincial, and Puerto Rican recycling coordinators can be found in Appendix B.

Providing help for the bidder

When issuing a bid with recycling specifications, it might be helpful to provide the bidders with a list of potential markets (i.e., places to take recyclables) obtained from one of the above resources. Bidders who have had no previous experience with recycling will find a recycling market list beneficial in estimating costs.

In addition, bidders might find it useful to have a document that helps them estimate the amount of different types of waste that will be generated on a project. Appendix A contains a document suitable for photocopying and distributing to bidders that gives bidders information regarding waste generation. The document also provides some additional information to help them estimate the expenses involved in recycling.

Federal, state, and local regulations

Currently, federal statutes and federal regulations governing solid waste do not differentiate between construction and demolition waste and other municipal solid waste. This is likely to change in the near future. In the meantime, much of the legislation and regulation specifically addressing construction and demolition waste exists at the state level and in local ordinances. Familiarity with relevant statutes, regulations, and ordinances is a necessity for contractors; specification writers who also develop this familiarity will find it easier to write relevant specifications regarding waste management.

Hazardous waste - a special concern

Reducing the generation of hazardous waste provides significant benefits to all parties involved in a construction project. Reducing hazardous waste can

- reduce worker exposure to toxic chemicals;
- reduce pollution of water and air; and

• reduce the burden of compliance with certain federal requirements concerning hazardous waste.

All of these benefits are favorable from an economic standpoint, but the last point deserves additional comment.

The federal Resource Conservation and Recovery Act (RCRA) requires many generators of hazardous waste to track this waste with a manifest system, dispose of the waste in special facilities, and keep and report records. Conditionally exempt small quantity generators, however, are required by RCRA only to (1) identify which of their wastes are hazardous, and (2) dispose of the hazardous waste in state-permitted municipal solid waste facilities. To qualify as a conditionally exempt small quantity generator under federal law, a contractor must generate no more than 100 kilograms (220 pounds) of hazardous waste per site per month. In either case, it is necessary to be able to identify hazardous wastes.

Wastes are considered hazardous if they are (1) listed as hazardous in federal regulations or (2) exhibit one of the following characteristics of hazardous waste:

- ignitability—i.e., the ability to burn or cause a fire;
- corrosivity—i.e., the ability to eat away materials and destroy living tissue when contact occurs;
- toxicity—i.e., the ability to poison, either immediately or over a long period of time; or
- reactivity—i.e., the ability to cause an explosion or release poisonous fumes when exposed to air, water, or other chemicals.

Many common construction wastes are or could be considered hazardous. See Table 1 for a list. Demolition projects could involve an even larger array of hazardous materials.

Note that labels give information on the hazardous nature of many products. Labels that say "danger," "poison," "warning," or "caution" indicate that the product is hazardous.

The WasteSpec contains provisions that both require proper disposal of hazardous wastes and require substitution of nonhazardous for hazardous materials where appropriate. The reader is encouraged to stay abreast of federal, state, and local regulations concerning hazardous waste. Appendix E contains some sources of information on federal regulations. _

– Table 1 –

I

9

l

Hazardous and Potentially Hazardous Materials Used on Construction Sites

	Acetone	Glues
	Acetylene Gas	Greases
	Adhesives	Helium (in cylinders)
	Ammonia	Hydraulic brake fluid
	Antifreeze	Hydrochloric acid
	Asphalt	Insulations
	Benzene	Iron
	Bleaching agents	Kerosene
	Carbon black	Lime
•	Carbon dioxide (in cylinders)	Lubricating oils
	Caulking, sealant agents	Lye
	Caustic soda (sodium hydroxide)	Metals
	Chromate salts	Methyl ethyl ketone
	Chromium	Motor oil additives
	Cleaning agents	Paint removers, strippers
	Coal tar pitch	Paint/lacquers
	Coatings	Particle board
	Cobalt	Pentachlorophenol
	Concrete curing compounds	Polishes for metal floors
	Creosol	Putty
	Cutting oil	Resins, epoxies
	De-emulsifier for oil	Sealers
	Diesel fuel oil	Shellac
	Diesel lube oil	Solder, solder flux
	Etching agents	Solvents
	Ethyl alcohol	Sulfuric acid
	Fiberglass, mineral wool	Transite pipe
	Foam insulation	Varnishes
	Freon	Waterproofing agents
	Gasoline	Wood preservatives

(Source: *Waste Audit Study: Building Construction Industry*, Cal. Dept. of Health Services, 1990.)

- How to Use the WasteSpec -

The WasteSpec is intended for use in the preparation of and enforcement of construction documents that address *construction waste management in all divisions of the Work.* This document should be used as a resource tool; it is intended to both supplement and complement any master guide specifications system on the subject of reduction of job site waste by providing the specifier with model language to insert into bid specifications for all built improvements. The authors of the WasteSpec adhered to conventional CSI formats and numbering systems. The WasteSpec is designed to allow the specifier to pick and choose the sections that are applicable to individual project conditions - project type, municipality or region, or owner's goals - without invalidating the premise of the WasteSpec document. For example, Section 01505 - Construction Waste Management can be used as part of the overall WasteSpec, or it can be pulled out and used exclusively with other specifications.

The "Sample Page Layout" on page 12 is a sample page of specifications indicating how material has been organized and presented in the WasteSpec. Notes to the specifier regarding the WasteSpec provisions appear in capital letters at the beginning of each document, section, or division. In the notebook version of the WasteSpec, these notes appear in shaded boxes. Some of these notes indicate locations for language, or examples of language, regarding environmental criteria that warrant further development beyond the scope of the WasteSpec. Specific choices to be edited by the specifier appear throughout the text in brackets and capital letters. In the notebook version, these choices are also shaded.

Various symbols appear in the margins of the WasteSpec. The symbol (-\$) is used to denote provisions which, if incorporated into the specifications, will probably not add cost to the project or may save money on the project. The symbol (+\$)beside a provision indicates that such a provision may or may not require additional costs. The symbol (+\$) is used to denote waste management measures which, if incorporated into specification language, will likely add cost to the project, either as "hard costs" or frequently as "soft costs" such as additional administration, lost space on the jobsite, or more meetings.

Documents - Bidding Requirements, Contract Forms, and Conditions of the Contract.

Documents typically precede Division 1 - General Requirements and the

technical specification sections in most Project Manuals. Most master guide specification systems assign standard locations and numbers for these documents for coordination with the remainder of the specifications and for filing purposes. The WasteSpec references several documents where language pertinent to construction waste management could be included. However, several documents, such as "Supplementary General Conditions," have important legal consequences and should not be modified without explicit approval and guidance from the owner or the owner's legal counsel.

Division 1 - General Requirements.

Model language regarding waste management requirements (administrative and procedural) and temporary facilities *applicable to all sections in Divisions 2 through 16* have been specified in Division 1, and have not been repeated in individual sections. Model provisions included in individual sections have been limited to items unique to those sections. General provisions (found in Division 1) have been referenced under individual sections.

General Format for Sections in Divisions 2-16.

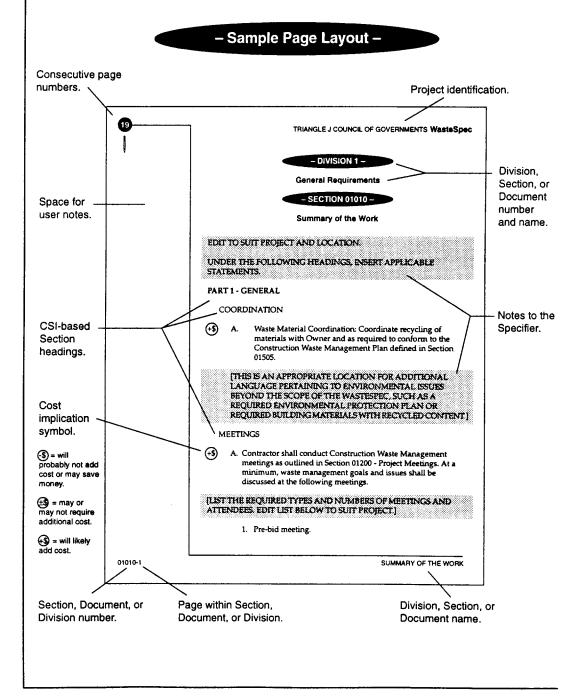
Information and model specification language that applies to an entire division, such as language pertaining to all wood and plastics, has been included under the relevant division heading , i.e., Division 6 - Wood and Plastics. Immediately following the general language pertinent to the entire division, additional model language specific to a particular section or sections within that division has been listed under relevant section numbers and headings.

The chart on page 14, "CSI-Based Format Headings," outlines the typical format used by most master guide specifications systems for section organization. This outline was followed in the WasteSpec.

Considerations For Using The WasteSpec Effectively.

Specifications are primarily a means of communicating with the contractor. Owners, architects, and engineers should take the opportunity to communicate through the most effective means possible that the waste management provisions for the project are not status quo. This might be achieved, for example, through pre-qualification of bidders to insure that they understand the waste management provisions in advance, or through explanations in the advertisement for bids, the pre-bid conference, or the pre-construction conference. It will be useful to emphasize that subcontractors are also expected to follow the waste management requirements, and include waste management provisions pertinent to individual trades in the appropriate sections of the specifications, since subcontractor noncompliance with the management plan is an area where most recovery efforts breakdown.

Keep in mind that waste management specifications should be viewed as "living" documents. Provisions will change over time as the specifier gains experience with waste management through direct experience with the process, through owner response, through knowledge gained in meetings with contractors implementing the plans, and through changing market conditions and demands.



About the Disk Version of the WasteSpec –

The WasteSpec notebook comes with a 3-1/2 inch double density recycled disk version of WasteSpec in one of the three following formats, all of which will automatically upload into higher versions of the software:

- 1. Word Perfect 5.1 for DOS;
- 2. Microsoft Word 5.0 for DOS; or
- 3. Microsoft Word 3.0 for Macintosh.

The main purpose of the disk version is to give specification writers text that they can easily cut and paste into other specifications. Consequently, there are several differences between the disk version and the notebook version of WasteSpec. The disk version is in a generic format that is easily translatable into several software programs: it is in a monospaced font, Courier 12, and all bold, italic, shaded, and underlined text appears as regular text. No cost symbols appear in the margin, and there are no page numbers, headers, or footers. The disk version includes Appendices A and C, but not Appendices B, D, and E.

The disk version is meant to complement, not substitute for, the notebook version of WasteSpec. The notebook version contains information that is not contained in the disk version, and the notebook version is in a much more readable format.

CSI - Based Section Format Headings –

PART 1 GENERAL

SUMMARY Section Includes Products Furnished but not Installed Under This Section Products Installed but not Furnished Under This Section Related Sections Allowances Unit Prices Alternates/Alternatives

REFERENCES DEFINITIONS

SYSTEM DESCRIPTION Design Requirements Performance Requirements

SUBMITTALS Product Data Shop Drawings Samples Quality Control Submittals Design Data Test Reports Certificates Manufacturer's Instructions Manufacturer's Field Reports Contract Closeout Submittals Project Record Documents Operation and Maintenance Data and Warranty Environmental Certifications

QUALITY ASSURANCE Qualifications Regulatory Requirements <u>Product Environmental</u> <u>Requirements</u> Certifications Field Samples Mock-Ups Pre-Installation Conference

DELIVERY, STORAGE, AND HANDLING Packing and Shipping Acceptance at Site Storage and Protection

PROJECT/SITE CONDITIONS Project/Site Environmental Requirements Existing Conditions Field Measurements

SEQUENCING AND SCHEDULING

WARRANTY Special Warranty

MAINTENANCE Maintenance Service Extra Materials

PART 2 PRODUCTS

MANUFACTURERS

MATERIALS

MANUFACTURED UNITS

EQUIPMENT

COMPONENTS

ACCESSORIES

MIXES

FABRICATION Shop Assembly Tolerances

FINISHES Shop Priming Shop Finishing

SOURCE QUALITY CONTROL Tests Inspection Verification of Performance

ENVIRONMENTAL CONSIDERATIONS Source Content Performance

PARTS EXECUTION

EXAMINATION Verification of Conditions

PREPARATION Protection Surface Preparation

ERECTION INSTALLATION APPLICATION Special Techniques Interface With Other Products Tolerances

FIELD QUALITY CONTROL Tests Inspection Manufacturer's Field Service

ADJUSTING

CLEANING

WASTE MANAGEMENT Separation Return Reuse Recycle

DEMONSTRATION

PROTECTION

SCHEDULES

Underlined entries are not typical. They are additions proposed by the WasteSpec. Some of them are under consideration by CSI.



SUPPLEMENTARY INSTRUCTIONS TO BIDDERS: RESOURCE EFFICIENCY

INCORPORATE APPLICABLE STATEMENTS BELOW INTO STANDARD DOCUMENT 00120 - SUPPLEMENTARY INSTRUCTIONS TO BIDDERS.

EDIT TO SUIT PROJECT AND LOCATION.

UNDER THE FOLLOWING HEADINGS, INSERT APPLICABLE STATEMENTS.

PART 1 GENERAL

DESCRIPTION

 A. The Owner requires the Contractor to efficiently use resources to the fullest extent possible in the completion of this Project. Resource efficient aspects to be considered in completing this Project include:

[EDIT LIST BELOW TO SUIT PROJECT.]

- 1. Use of techniques that minimize waste generation.
- 2. Reuse and renovation of existing structures in lieu of demolition.
- 3. Salvage of existing materials and items for reuse or resale.
- 4. Reuse of materials on site where possible.
- 5. Recycling of waste generated during the demolition and construction processes.

[THIS IS AN APPROPRIATE LOCATION FOR ADDITIONAL LANGUAGE REGARDING ENVIRONMENTAL PROVISIONS BEYOND THE SCOPE OF THIS WASTESPEC, SUCH AS REQUIRED USE OF RECYCLED-CONTENT MATERIALS.]

B. The Contractor is encouraged to include additional resource efficient methods in the Project.

RELATED SECTIONS

A. The following Documents and Sections describe specific areas where resource efficiency is to be incorporated into the Project.

[EDIT LIST BELOW TO SUIT PROJECT.]

- 1. Document 00800 Supplementary General Conditions
- 2. Section 01010 Summary of the Work
- 3. Section 01030 Alternates, or
- Section 01031 Waste Management/Recycling Alternates
- 4. Section 01060 Regulatory Requirements
- 5. Section 01094 Definitions
- 6. Section 01200 Project Meetings
- 7. Section 01300 Submittals
- 8. Section 01400 Quality Control
- 9. Section 01500 Construction Facilities and Temporary Controls
- 10. Section 01505 Construction Waste Management
- 11. Section 01600 Material and Equipment
- 12. Section 01630 Substitutions
- 13. Section 01700 Contract Close-out
- 14. Section 02050 Building Demolition
- 15. Section 02070 Selective Demolition
- 16. Section 02080 Material Salvage

COST INFORMATION

 A. Cost information is to be provided on the "Waste Management Plan," described in Section 01505 - Construction Waste Management, for the following:

[EDIT LIST BELOW TO SUIT PROJECT.]

- 1. Waste Disposal.
- 2. Recycling.
- 3. Salvage.

[THIS IS AN APPROPRIATE LOCATION FOR ADDITIONAL LANGUAGE REGARDING ENVIRONMENTAL PROVISIONS BEYOND THE SCOPE OF THIS WASTESPEC, SUCH AS REQUIRED USE OF RECYCLED-CONTENT MATERIALS.]

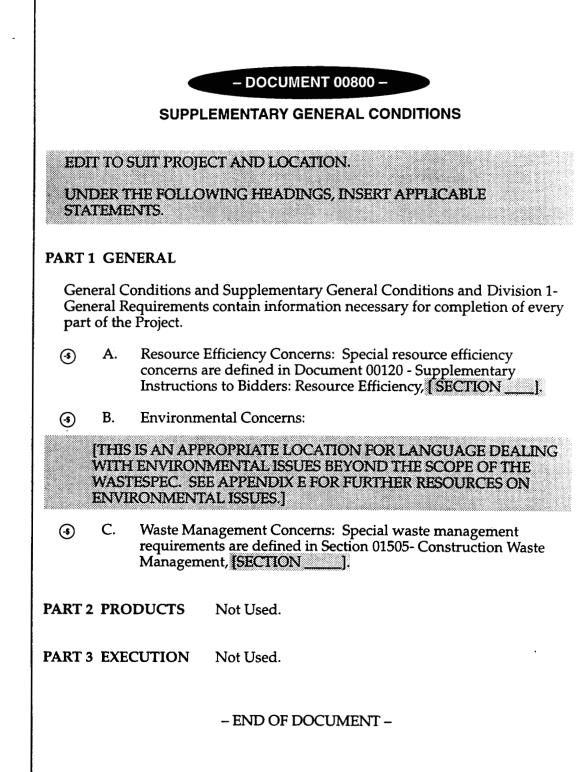
EVALUATION OF RESOURCE EFFICIENCY

A. Evaluation of efficient use of resources in the Project will be based on the specific Project goals stated below:

PART 2 PRODUCTS Not Used.

PART 3 EXECUTION Not Used.

- END OF DOCUMENT -





GENERAL REQUIREMENTS

- SECTION 01010 -

SUMMARY OF THE WORK

EDIT TO SUIT PROJECT AND LOCATION.

UNDER THE FOLLOWING HEADINGS, INSERT APPLICABLE STATEMENTS.

PART 1 - GENERAL

COORDINATION

 A. Waste Management Coordination: Coordinate recycling of materials with Owner and as required to conform to the Construction Waste Management Plan defined in Section 01505.

[THIS IS AN APPROPRIATE LOCATION FOR ADDITIONAL LANGUAGE PERTAINING TO ENVIRONMENTAL ISSUES BEYOND THE SCOPE OF THIS WASTESPEC, SUCH AS A REQUIRED ENVIRONMENTAL PROTECTION PLAN OR REQUIRED BUILDING MATERIALS WITH RECYCLED CONTENT.]

MEETINGS

 A. Contractor shall conduct Construction Waste Management meetings as outlined in Section 01200 - Project Meetings. At a minimum, waste management goals and issues shall be discussed at the following meetings:

[LIST THE REQUIRED TYPES AND NUMBERS OF MEETINGS AND ATTENDEES. EDIT LIST BELOW TO SUIT PROJECT.]

- 1. Pre-bid meeting.
- 2. Pre-construction meeting.
- 3. Regular job-site meetings.
- 4. Job safety meetings.

CUTTING AND PATCHING

A. Use on-site waste as primers, sealers, underlayments, supports, backing, blocking, furring, suspension systems, and accessories as required for any purpose in patching existing work.

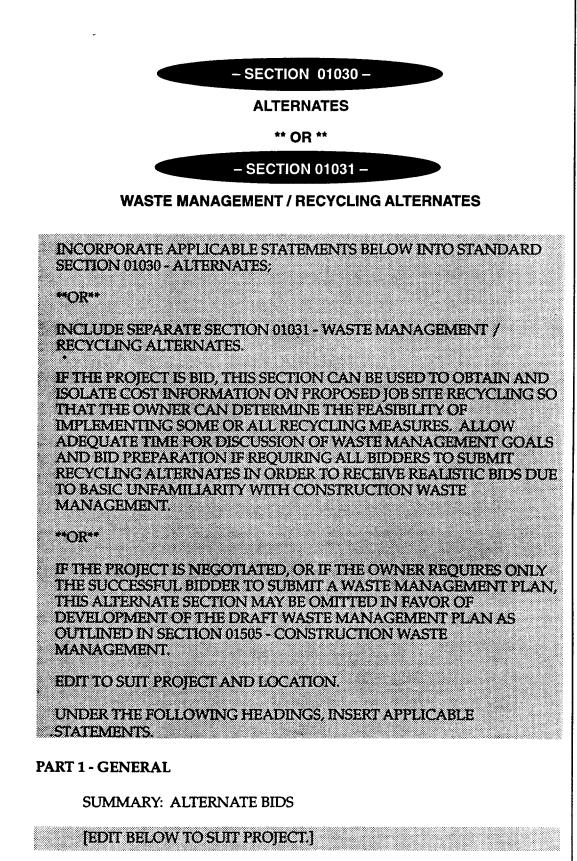
[CHECK WITH OWNER AND LOCAL CODES FOR ACCEPTABILITY OF REUSE OF ON-SITE WASTE IN NEW CONSTRUCTION. REFER TO SECTION 02050 - DEMOLITION FOR EXAMPLES.]

[THIS IS AN APPROPRIATE LOCATION FOR ADDITIONAL LANGUAGE PERTAINING TO ENVIRONMENTAL ISSUES BEYOND THE SCOPE OF THIS WASTESPEC, SUCH AS REQUIREMENTS TO PROVIDE ENVIRONMENTALLY BENIGN, NONHAZARDOUS, OR RECYCLED CONTENT MATERIALS FOR CUTTING AND PATCHING.]

PART 2 PRODUCTS Not Used.

PART 3 EXECUTION Not Used.

- END OF SECTION -



A. It is intended that references in the Bid Forms to "Waste Management/Recycling Alternate Bid" shall refer directly to this Section. Information included is provided for use of the bidders in completing their Bid Proposals and will not be repeated on the Bid Forms.

SCHEDULE OF ALTERNATES

A. For each <u>Waste Management/Recycling Alternate</u> proposed, describe the recommended method for proper disposal of materials to be recycled or disposed of included in the Waste Management/Recycling Alternate.

[THIS IS AN APPROPRIATE LOCATION FOR LANGUAGE PERTAINING TO ENVIRONMENTAL ISSUES BEYOND THE SCOPE OF THIS WASTESPEC.]

 B. For each <u>Waste Management/Recycling Alternate</u> proposed, provide a waste management plan with the Bid.

[SEE APPENDIX D FOR A SAMPLE WASTE MANAGEMENT PLAN FORM.]

C. For each <u>Waste Management/Recycling Alternate</u> proposed, describe waste management requirements. Requirements for performance, appearance, workmanship, and materials not modified under the Alternate Bids shall conform to Drawings and Specifications, except as exceeded by Code.

[EXAMPLES LISTED BELOW MAY ASSIST IN DEVELOPMENT OF A SCHEDULE OF ALTERNATES FOR THIS PROJECT. PRODUCTS OR MANUFACTURERS ARE USED FOR EXAMPLE ONLY, AND DO NOT IMPLY WARRANTIES. EDIT TO SUIT PROJECT AND LOCATION.]

Example 1. <u>Recycling Alternate Bid Number 1</u>: State the amount to be added or to be deducted from the Base Bid if the Project's estimated clean wood waste is recycled at a recycling facility in lieu of traditional disposal in a landfill.

ADD: ______ dollars; or DEDUCT ______ dollars.

Example 2. <u>Environmental Alternate Bid Number 1</u>: State the amount to be added or to be deducted from the Base Bid if insulation containing minimum 100 percent cotton/polyester blend is provided in lieu of batt insulation as specified in Section 07200 -Building Insulation. (MFR.: Greenwood Cotton Insulation Products, SC., 404 - 998 - 6888.)

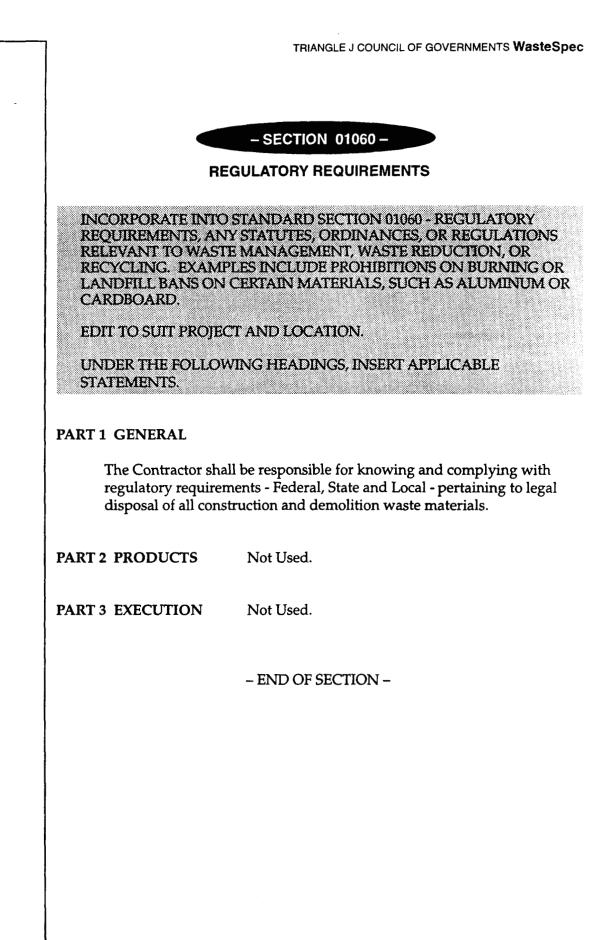
_____ dollars; or DEDUCT _

ADD:

PART 2 PRODUCTS Not Used.

PART 3 EXECUTION Not Used.

- END OF SECTION -





DEFINITIONS

THE FOLLOWING ARE GENERAL DEFINITIONS OF TERMS COMMONLY USED WHEN DISCUSSING WASTE MANAGEMENT ISSUES. DEFINITIONS MAY VARY ACCORDING TO STATE. BE SURE TO CHECK STATUTES OR REGULATIONS PERTINENT TO PROJECT LOCATION THAT MAY AFFECT DEFINITIONS.

EDIT TO SUIT PROJECT AND LOCATION.

PART 1 GENERAL

WASTE MANAGEMENT DEFINITIONS

• [EDIT LIST BELOW TO SUIT PROJECT.]

<u>Clean</u>: Untreated and unpainted; not contaminated with oils, solvents, caulk, or the like.

<u>Construction and Demolition Waste</u>: Solid wastes typically including building materials, packaging, trash, debris, and rubble resulting from construction, remodeling, repair and demolition operations.

<u>Hazardous</u>: Exhibiting the characteristics of hazardous substances, i.e., ignitability, corrosivity, toxicity or reactivity.

Nonhazardous: Exhibiting none of the characteristics of hazardous substances, i.e., ignitability, corrosivity, toxicity, or reactivity.

Nontoxic: Neither immediately poisonous to humans nor poisonous after a long period of exposure.

<u>Recyclable</u>: The ability of a product or material to be recovered at the end of its life cycle and remanufactured into a new product for reuse by others.

<u>Recycle</u>: To remove a waste material from the Project site to another site for remanufacture into a new product for reuse by others.

<u>Recycling</u>: The process of sorting, cleansing, treating and reconstituting solid waste and other discarded materials for the purpose of using the altered form. Recycling does not include burning, incinerating, or thermally destroying waste.

<u>Return</u>: To give back reusable items or unused products to vendors for credit. <u>Reuse</u>: To reuse a construction waste material in some manner on the Project site.

<u>Salvage</u>: To remove a waste material from the Project site to another site for resale or reuse by others.

<u>Sediment</u>: Soil and other debris that has been eroded and transported by storm or well production run-off water.

<u>Source Separation</u>: The act of keeping different types of waste materials separate beginning from the first time they become waste.

<u>Toxic</u>: Poisonous to humans either immediately or after a long period of exposure.

<u>Trash</u>: Any product or material unable to be reused, returned, recycled, or salvaged.

<u>Volatile Organic Compounds (VOCs</u>): Chemical compounds common in and emitted by many building products over time through outgassing: solvents in paints and other coatings; wood preservatives; strippers and household cleaners; adhesives in particleboard, fiberboard, and some plywoods; and foam insulation. When released, VOCs can contribute to the formation of smog and can cause respiratory tract problems, headaches, eye irritations, nausea, and damage to the liver, kidneys, and central nervous system, and possibly cancer.

<u>Waste</u>: Extra material or material that has reached the end of its useful life in its intended use. Waste includes salvageable, returnable, recyclable, and reusable material.

<u>Waste Management Plan</u>: A Project-related plan for the collection, transportation, and disposal of the waste generated at the construction site. The purpose of the plan is to ultimately reduce the amount of material being landfilled.

PART 2 PRODUCTS Not Used.

PART 3 EXECUTION Not Used.

- END OF SECTION -



PROJECT MEETINGS

EDIT TO SUIT PROJECT AND LOCATION.

UNDER THE FOLLOWING HEADINGS, INSERT APPLICABLE STATEMENTS.

PART 1 GENERAL

CONSTRUCTION WASTE MANAGEMENT MEETINGS

A. Contractor shall either conduct separate construction waste management meetings or discuss waste management goals and issues as part of the following regular meetings:

[LIST REQUIRED TYPES AND NUMBERS OF MEETINGS AND ATTENDEES. SPECIFY WHICH MEETINGS ARE MANDATORY AND WHICH ARE CONTRACTOR'S OPTION. MAKING WASTE MANAGEMENT PART OF REGULAR MEETINGS WILL BE MORE COST EFFECTIVE. EDIT LIST BELOW TO SUIT PROJECT.]

- 1. Pre-bid meeting.
- 2. Pre-construction meeting.
- 3. Pre-fabrication meeting.
- 4. Regular job-site meetings.
- 5. Job safety meetings.
- 6. Special Construction Waste Management meetings.
- B. Pre-Bid Meeting: The Owner requires, as part of the pre-bid meeting with all interested bidders prior to the Bid Date, a discussion of waste management goals established for the Project as outlined in Section 01505 - Construction Waste Management.
- C. Pre-Construction Meeting: Contractor shall include discussions on waste management requirements per Section 01505-Construction Waste Management in the pre-construction meeting.
- D. Pre-Fabrication Meeting: Contractor shall include discussions on waste management goals and requirements per Section 01505 -Construction Waste Management in all pre-fabrication meetings conducted with subcontractors or fabricators.

- E. Regular Job Meetings: Contractor shall include discussions on waste management requirements per Section 01505 - Construction Waste Management in the regular job meetings conducted during the course of the Project.
- F. Job Safety Meetings: Contractor shall include discussions on waste management requirements per Section 01505 - Construction Waste Management in the job safety meetings.

[THERE MAY BE A CORRELATION BETWEEN JOB SITE SAFETY AND CLEAN JOB SITES WHERE EXCESS MATERIALS, PRODUCTS, AND TRASH ARE SEPARATED.]

PART 2 PRODUCTS Not Used.

PART 3 EXECUTION

€

⊞

Not Used.

- END OF SECTION -



SUBMITTALS

EDIT TO SUIT PROJECT AND LOCATION.

UNDER THE FOLLOWING HEADINGS, INSERT APPLICABLE STATEMENTS.

PART 1 GENERAL

SUBMITTALS

A. Refer to Section 01505-Construction Waste Management for special submittal requirements.

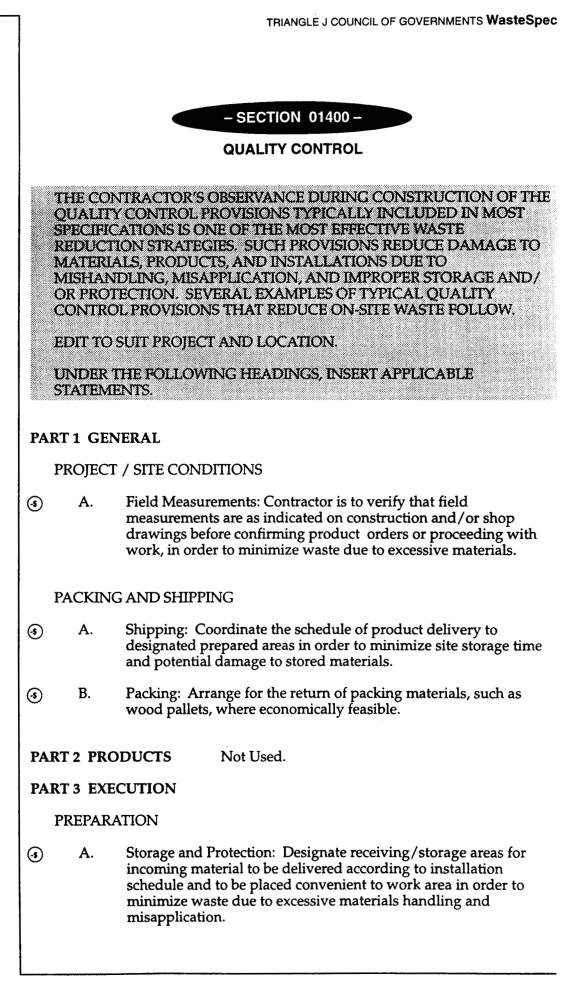
 [THIS IS AN APPROPRIATE LOCATION FOR ADDITIONAL LANGUAGE PERTAINING TO ENVIRONMENTAL ISSUES BEYOND THE SCOPE OF THIS WASTESPEC, SUCH AS REQUESTS FOR MATERIAL SAFETY DATA SHEETS (MSDS) FOR ALTERNATIVE ENVIRONMENTAL PRODUCTS OR MATERIALS, VOLATILE ORGANIC COMPOUND (VOC) EMISSIONS DATA FOR PROPOSED MATERIALS, OR RECYCLING POTENTIAL FOR PROPOSED MATERIAL.]

CERTIFICATES

A. Submit a Summary of Solid Wastes Generated, manifests, weight tickets, [LIST OTHER DOCUMENTS REQUIRED] in accordance with requirements of Section 01505 - Construction Waste Management.

PART 2 PRODUCTS Not Used.

PART 3 EXECUTION Not Used.



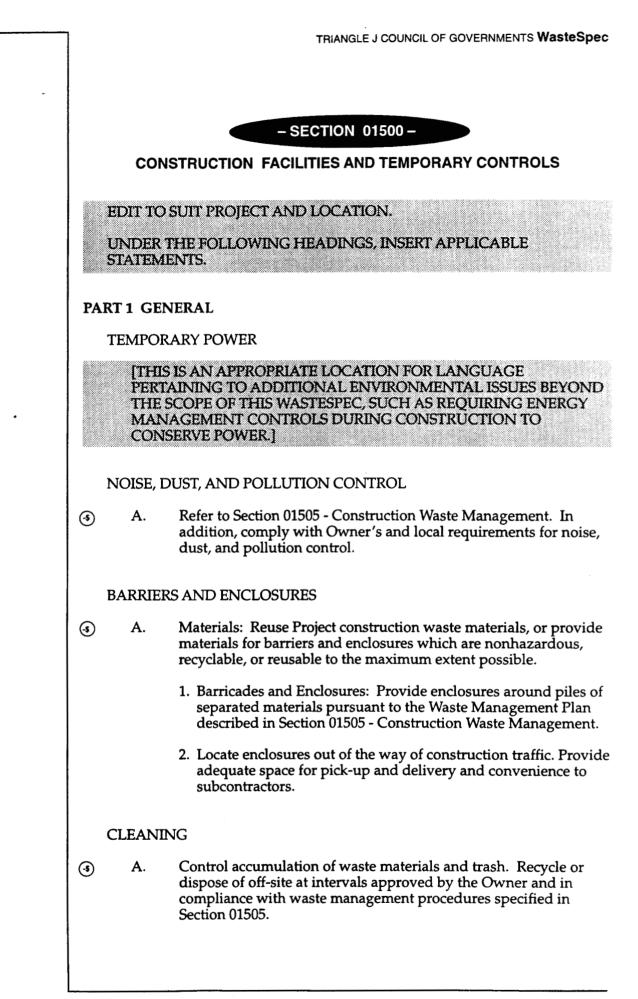
- B. Store and handle materials in a manner as to prevent loss from weather and other damage. Keep [MATERIALS] [PRODUCTS] [ACCESSORIES] covered and off the ground, and store in a dry, secure area.
- ③ C. Prevent contact with material that may cause corrosion, discoloration, or staining.
- ③ D. Protect all materials and installations from damage by the activities of other trades.

INSTALLATION

A. Install product(s) per [MANUFACTURER'S RECOMMENDATIONS] [ACCEPTED PRACTICE] to reduce damage to or waste of materials by required replacement.

WASTE MANAGEMENT

- A. Source separation: Separate, store, protect, and handle at the site identified recyclable and salvageable waste products in order to prevent contamination of materials and to maximize recyclability and salvageability of identified materials. Refer to the Waste Management Plan in Section 01505.
- B. Return: Set aside and protect misdelivered and substandard products and materials and return to supplier for credit.
 - C. Reuse and Salvage: Set aside, sort, and protect separated products and materials for collection, re-use [ON SITE] [ELSEWHERE] by [OWNER] [CONTRACTOR], and salvage by [MATERIALS EXCHANGE] [HABITAT FOR HUMANITY] [OTHER].
 - D. Recycling: Arrange for timely pickups from the site or deliveries to recycling facility in order to prevent contamination of recyclable materials. Refer to the Waste Management Plan in Section 01505.



B. Cleaning materials: Use cleaning materials that are nonhazardous.

PROTECTION

A. After installation, provide coverings to protect products from damage due to traffic and construction operations. Remove coverings when no longer needed.

1. Save plastic covering. At completion of Project, reuse if practical; if not, then recycle if local market exists.

PART 2 PRODUCTS Not Used.

PART 3 EXECUTION Not Used.



CONSTRUCTION WASTE MANAGEMENT

THIS SECTION HAS BEEN INTRODUCED TO DEAL SPECIFICALLY WITH CONSTRUCTION AND DEMOLITION WASTE MANAGEMENT.

DEPENDING ON THE SIZE AND COMPLEXITY OF THE PROJECT, YOU MAY INCORPORATE ALL CONSTRUCTION AND DEMOLITION WASTE MANAGEMENT INFORMATION AND REQUIREMENTS INTO A SINGLE, STAND ALONE SECTION, SECTION 01505 - CONSTRUCTION WASTE MANAGEMENT,

OR

YOU MAY DISTRIBUTE CONSTRUCTION AND DEMOLITION WASTE MANAGEMENT INFORMATION AND REQUIREMENTS THROUGHOUT RELATED DOCUMENTS AND SECTIONS OF THE PROJECT MANUAL FOLLOWING THE EXAMPLE USED IN THIS WASTESPEC. LIST ALL RELATED SECTIONS.

IF YOU SPECIFIED THE USE OF AN ALTERNATE IN SECTION 01031 IN ORDER TO OBTAIN COST INFORMATION RELATED TO JOB SITE RECYCLING, YOU MAY DELETE REQUIREMENTS IN THIS SECTION FOR THE CONTRACTOR TO DEVELOP A DRAFT WASTE MANAGEMENT PLAN. IF YOU DID NOT SPECIFY AN ALTERNATE IN ORDER TO DETERMINE RECYCLING COST INFORMATION, THE DRAFT WASTE MANAGEMENT PLAN OUTLINED IN THIS SECTION SHOULD BE USED TO ESTIMATE THE COST OF RECYCLING.

EDIT TO SUIT PROJECT AND LOCATION. DELETE OR EDIT REFERENCES TO WASTE DISPOSAL IN OTHER SECTIONS THAT CONFLICT WITH THE PROVISIONS OF THIS SECTION.

PART 1 - GENERAL

REQUIREMENTS INCLUDED IN THIS SECTION

[EDIT LIST BELOW TO SUIT PROJECT.]

- A. Waste Management Goals.
- B. Waste Management Plan.
- C. Management Plan Implementation.
- D. Special Programs.

[EDIT LIST BELOW TO SUIT PROJECT.]

- A. Document 00120-Supplementary Instructions to Bidders-Resource Efficiency.
- B. Document 00800 Supplementary General Conditions.
- C. Section 01010 Summary of the Work.
- D. Section 01030 Alternates, or Section 01031 - Waste Management / Recycling Alternates.
- E. Section 01060 Regulatory Requirements.
- F. Section 01094 Definitions.
- G. Section 01200 Project Meetings.
- H. Section 01300 Submittals.
- I. Section 01400 Quality Control.
- J. Section 01500 Construction Facilities and Temporary Controls.
- K. Section 01505 Construction Waste Management.
- L. Section 01600 Materials and Equipment.
- M. Section 01630 Substitutions.
- N. Section 01700 Contract Close-out.

WASTE MANAGEMENT GOALS

- A. The Owner has established that this Project shall generate the least amount of waste possible and that processes that ensure the generation of as little waste as possible due to error, poor planning, breakage, mishandling, contamination, or other factors shall be employed.
- B. Of the inevitable waste that is generated, as many of the waste materials as economically feasible shall be reused, salvaged, or recycled. Waste disposal in landfills shall be minimized. [REFER TO SECTION 01094 - DEFINITIONS FOR TERMS USED IN THIS SECTION.] [FOR PURPOSES OF THIS SECTION, THE FOLLOWING DEFINITIONS APPLY: REUSE, SALVAGE, RECYCLE, RETURN.]

[EDIT STATEMENTS ABOVE ACCORDING TO WHETHER THIS SECTION (01505) IS INTEGRATED INTO THE SPECIFICATION OR WHETHER IT IS USED AS A STAND-ALONE SECTION.

 C. With regard to these goals the Contractor shall develop, for the Architect's review, a Waste Management Plan for this Project.

WASTE MANAGEMENT PLAN

 A. Draft Waste Management Plan: Within [SPECIFY TIME FRAME] [10 CALENDAR DAYS] after receipt of Notice of Award of Bid, or prior to any waste removal, whichever occurs sooner, the Contractor shall submit to the Owner and Architect a Draft Waste Management Plan.

[SEE APPENDIX D FOR A SAMPLE WASTE MANAGEMENT PLAN WHICH CAN BE APPENDED TO PROJECT SPECIFICATIONS.]

The Draft Plan shall contain the following:

- 1. Analysis of the proposed jobsite waste to be generated, including types and quantities.
- 2. Landfill options: The name of the landfill(s) where trash will be disposed of, the applicable landfill tipping fee(s), and the projected cost of disposing of all Project waste in the landfill(s).
- 3. Alternatives to Landfilling: A list of each material proposed to be salvaged, reused, or recycled during the course of the Project, the proposed local market for each material, and the estimated net cost savings or additional costs resulting from separating and recycling (versus landfilling) each material. "Net" means that the following have been subtracted from the cost of separating and recycling: (a) revenue from the sale of recycled or salvaged materials and (b) landfill tipping fees saved due to diversion of materials from the landfill. The list of these materials is to include, at minimum, the following materials:

[LIST BELOW MATERIALS APPLICABLE TO PROJECT AND LOCATION. THE LIST OF MATERIALS SHOULD INCLUDE AT MINIMUM THE MATERIALS LISTED IN (a) THROUGH (i) BELOW. ADD OTHER MATERIALS RELEVANT TO LOCAL AREA. EXAMPLES MAY INCLUDE DRYWALL; PLASTIC BUCKETS; CARPET AND CARPET PAD TRIM; PAINT; ASPHALT ROOFING SHINGLES; VINYL SIDING; PLASTIC SHEETING; AND RIGID FOAM INSULATION.]

a. Cardboard.

- b. Clean dimensional wood.
- c. Beverage containers.
- d. Land clearing debris.
- e. Concrete.
- f. Bricks.
- g. Concrete Masonry Units (CMU).
- h. Asphalt.
- i. Metals from banding, stud trim, ductwork, piping, rebar, roofing, other trim, steel, iron, galvanized sheet steel, stainless steel, aluminum, copper, zinc, lead, brass, and bronze.
- B. Resources for Development of Waste Management Plan: The following sources may be useful in developing the Draft Waste Management Plan:

[EDIT LIST OF RECYCLING RESOURCES BELOW TO SUIT PROJECT. REFER TO APPENDICES A, B, C, AND D OF THIS WASTESPEC FOR RESOURCES YOU CAN USE TO DEVELOP RECYCLING WORKSHEETS AND LIST OF LOCAL MARKETS SPECIFIC TO YOUR PROJECT.]

- Recycling Haulers and Markets: [APPENDIX ____] [THE ATTACHED LIST] contains local haulers and markets for recyclable materials. This list is provided for information only and is not necessarily comprehensive; other haulers and markets are acceptable. For more information, contact the [STATE] [COUNTY] [RECYCLING DEPARTMENT] [LISTED IN APPENDIX ____] [AT PHONE NUMBER ____]
- 2. Recycling Economics Information: [APPENDIX ____][THE ATTACHED FORMS] contain information that may be useful in estimating the costs or savings or recycling options.
- C. Final Waste Management Plan: Once the Owner has determined which of the recycling options addressed in the draft Waste Management Plan are acceptable, the Contractor shall submit, within [SPECIFY TIME FRAME] [10 CALENDAR DAYS] a Final Waste Management Plan.

[SEE APPENDIX D FOR A SAMPLE WASTE MANAGEMENT PLAN WHICH CAN BE APPENDED TO PROJECT SPECIFICATIONS.]

The Final Waste Management Plan shall contain the following:

- 1. Analysis of the proposed jobsite waste to be generated, including types and quantities.
- 2. Landfill options: The name of the landfill(s) where trash will be disposed of, the applicable landfill tipping fee(s), and the projected cost of disposing of all Project waste in the landfill(s).
- 3. Alternatives to Landfilling: A list of the waste materials from the Project that will be separated for reuse, salvage, or recycling.
- 4. Meetings: A description of the regular meetings to be held to address waste management. Refer to Section 01200 Project Meetings.
- 5. Materials Handling Procedures: A description of the means by which any waste materials identified in item (3) above will be protected from contamination, and a description of the means to be employed in recycling the above materials consistent with requirements for acceptance by designated facilities.

		6. Transportation: A description of the means of transportation of the recyclable materials (whether materials will be site- separated and self-hauled to designated centers, or whether mixed materials will be collected by a waste hauler and removed from the site) and destination of materials.				
w	WASTE MANAGEMENT PLAN IMPLEMENTATION					
•	Α.	Manager: The Contractor shall designate an on-site party (or parties) responsible for instructing workers and overseeing and documenting results of the Waste Management Plan for the Project.				
	YOU: WAST	ENDING ON THE SIZE AND COMPLEXITY OF THE PROJECT, MAY EITHER DESIGNATE A FULL TIME CONSTRUCTION TE MANAGER OR ASSIGN RESPONSIBILITY TO THE JOB RVISOR OR APPROPRIATE PERSONNEL.]				
(-5)	В.	Distribution: The Contractor shall distribute copies of the Waste Management Plan to the Job Site Foreman, each Subcontractor, the Owner, and the Architect.				
(\$)	C.	Instruction: The Contractor shall provide on-site instruction of appropriate separation, handling, and recycling, salvage, reuse, and return methods to be used by all parties at the appropriate stages of the Project.				
(+3)	D.	Separation facilities: The Contractor shall lay out and label a specific area to facilitate separation of materials for potential recycling, salvage, reuse, and return. Recycling and waste bin areas are to be kept neat and clean and clearly marked in order to avoid contamination of materials.				
(+5)	E.	Hazardous wastes: Hazardous wastes shall be separated, stored, and disposed of according to local regulations.				
•	F.	Application for Progress Payments: The Contractor shall submit with each Application for Progress Payment a Summary of Waste Generated by the Project. Failure to submit this information shall render the Application for Payment incomplete and shall delay Progress Payment. The Summary shall be submitted on a form acceptable to the Owner [SEE APPENDIX] and shall contain the following information:				
		1. The amount (in tons or cubic yards) of material landfilled from the Project, the identity of the landfill, the total amount of tipping fees paid at the landfill, and the total disposal cost. Include manifests, weight tickets, receipt, and invoices.				

38

.

2. For each material recycled, reused, or salvaged from the Project, the amount (in tons or cubic yards), the date removed from the jobsite, the receiving party, the transportation cost, the amount of any money paid or received for the recycled or salvaged material, and the net total cost or savings of salvage or recycling each material. Attach manifests, weight tickets, receipts, and invoices.

SPECIAL PROGRAMS

- A. The Contractor shall be responsible for final implementation of programs involving tax credits or rebates or similar incentives related to recycling, if applicable to the Project. Revenues or other savings obtained for recycling or returns shall accrue to the [CONTRACTOR] [OWNER].
 - 1. Applicable programs are the following:

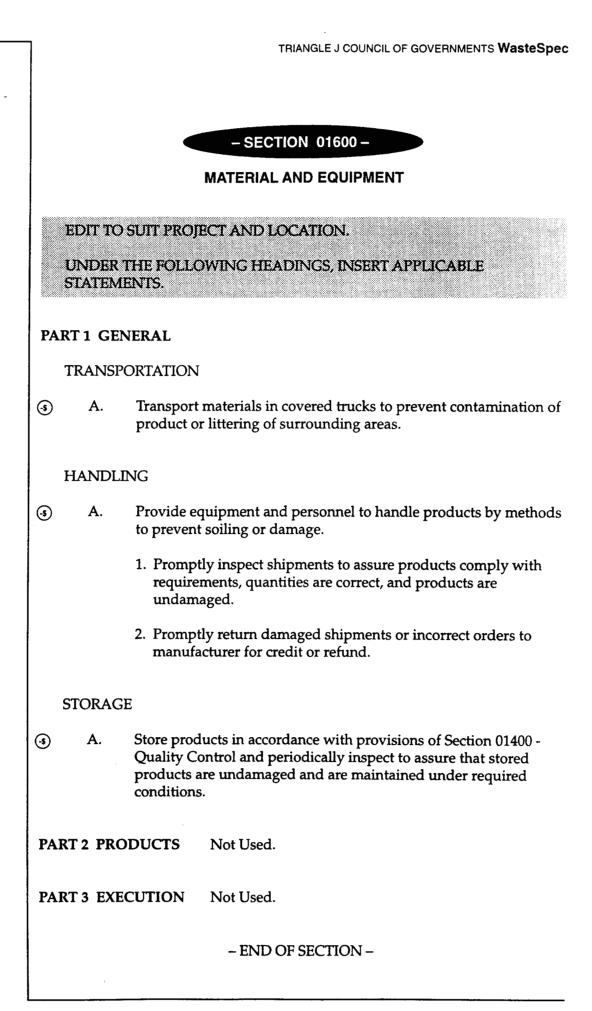
[LIST APPLICABLE PROGRAMS HERE.]

- 2. The Contractor is responsible for obtaining information packets relevant to all of the above-listed programs prior to starting work on the Project.
- B. The Contractor shall document work methods, recycled materials, [LIST OTHER] that qualify for tax credits, rebates, and other savings under each of the above-listed programs.

PART 2 PRODUCTS Not Used.

PART 3 EXECUTION Not Used.

– END OF SECTION –





SUBSTITUTIONS

EDIT TO SUIT PROJECT AND LOCATION.

UNDER THE FOLLOWING HEADINGS, INSERT APPLICABLE STATEMENTS.

PART 1 GENERAL

ALTERNATES

The Contractor shall investigate proposed substitutions with respect to the following:

A. Environmental Concerns:

[THIS IS AN APPROPRIATE LOCATION FOR LANGUAGE PERTAINING TO ADDITIONAL ENVIRONMENTAL ISSUES BEYOND THE SCOPE OF THIS WASTESPEC, SUCH AS REQUIRING MATERIAL SAFETY DATA SHEETS (MSDS) WITH SUBMISSION OF PROPOSED SUBSTITUTE MATERIALS OR PRODUCTS.]

REVENUE

If the Contractor has an approved alternative means of achieving a waste reduction goal that leads to cost savings, those savings shall accrue to the [CONTRACTOR] [OWNER].

PART 2 PRODUCTS Not Used.

PART 3 EXECUTION Not Used.

			TRIANGLE J COUNCIL OF GOVERNMENTS WasteSpec
			- SECTION 01700 - CONTRACT CLOSE-OUT
		THE FOLLO	ICT AND LOCATION. WING HEADINGS, ADD APPROPRIATE
PAF	RT 1 GE	NERAL	
	FINAL C	CLEANING	
3	А.		Materials: Only nonhazardous cleaning materials ed in the final cleanup.
Œ	B.		lvage, and return construction and demolition waste ct in accordance with requirements in Section 01505.
€	C.		r pick-up of salvageable materials in accordance with Management Plan.
æ	D.	Disposal O of any trasi the Project	perations: Promptly and legally transport and dispose h. Do not burn, bury, or otherwise dispose of trash on site.
PART 2 PRODUCTS			Not Used.
PART 3 EXECUTION			Not Used.
			- END OF SECTION -

42

Ų

-

•

- DIVISION 2 -SITEWORK **REFER TO THE FOLLOWING RELATED SPECIFICATION** DOCUMENTS AND SECTIONS FOR TECHNICAL SUPPORT, PROCEDURES, AND COORDINATION WHEN USING THIS WASTESPEC **DIVISION:** 00000 DOCUMENTS DIV 1 **GENERAL REQUIREMENTS** 01010 SUMMARY OF THE WORK DEFINITIONS 01094 01500 CONSTRUCTION FACILITIES 01505 CONSTRUCTION WASTE MANAGEMENT SIGNIFICANT FACTORS IN THE GENERATION OF WASTE IN THIS DIVISION INCLUDE SITE CLEARING, DEMOLITION, TEMPORARY WORK, AND REPAVING. THIS DIVISION HAS GREAT POTENTIAL FOR THE INCORPORATION OF PRODUCTS AND MATERIALS WITH RECYCLED CONTENT. HUNDREDS OF PRODUCTS ARE AVAILABLE. SEE APPENDIX E FOR RESOURCES. UNDER THE FOLLOWING OR SIMILAR HEADINGS, INSERT APPLICABLE STATEMENTS. **PART 1 GENERAL**

RELATED SECTIONS

- A. Section 01500 Construction Facilities.
- B. Section 01505 Construction Waste Management.

PART 2 PRODUCTS

ENVIRONMENTAL CONSIDERATIONS

[THIS IS AN APPROPRIATE LOCATION FOR ADDITIONAL LANGUAGE PERTAINING TO ENVIRONMENTAL ISSUES BEYOND THE SCOPE OF THIS WASTESPEC, SUCH AS THE FOLLOWING PROVISION.] Where choices exist, preference is to be given to products and materials with [EDIT TO SUIT PROJECT] recycled content or resource efficient characteristics [EDIT TO SUIT PROJECT].

PART 3 EXECUTION

A.

WASTE MANAGEMENT

- A. Separate and recycle offcuts and waste materials in accordance with the Waste Management Plan and to the maximum extent economically feasible.
- B. Place materials defined as hazardous or toxic waste in designated containers.
- C. Return solvent and oil soaked rags for contaminant recovery and laundering or for proper disposal.
- (s) D. Use trigger operated spray nozzles for water hoses.
- E. Set aside and protect the following surplus and uncontaminated waste materials: [EDIT TO SUIT PROJECT AND LOCATION]. Deliver to or arrange collection by employees, individuals, or organizations [EDIT TO SUIT PROJECT AND LOCATION] for verifiable reuse or remanufacturing.
- F. Use the least toxic sealants, adhesives, sealers, and finishes necessary to comply with the requirements of this section.

SPECIFIC SECTIONS

[SECTIONS WITH SIMILAR WASTE CHARACTERISTICS ARE SHOWN GROUPED. INSERT THE FOLLOWING ADDITIONAL PROVISIONS UNDER PART 3 EXECUTION, WASTE MANAGEMENT, UNLESS OTHERWISE NOTED.]

02050 DEMOLITION

02060 BUILDING DEMOLITION

02070 SELECTIVE DEMOLITION

[TESTING FOR AND IDENTIFICATION OF ENVIRONMENTAL HAZARDS AND CONTAMINANTS SHOULD PRECEDE ALL DEMOLITION WORK. PROCEDURES FOR DEALING WITH HAZARDS SUCH AS REMOVAL OR CONTAINMENT SHOULD BE SPECIFIED. DISMANTLING AND SEPARATION OF MATERIALS IS CRITICAL TO DEMOLITION WASTE REDUCTION, AS IS KNOWLEDGE OF MATERIAL TYPES AND SIZES AND POTENTIAL MARKETS. COORDINATE CLOSELY WITH DRAWINGS.]

A. The work of this section is to be performed in a manner that maximizes salvage and recycling of materials and includes the dismantling and removal of the materials listed below. (Acceptable end uses are indicated in parentheses.) [EDIT TO SUIT PROJECT.] All materials dismantled and removed are to be separated, set aside, and prepared for reuse, as specified, and stored or delivered to collection point for reuse, remanufacture, or recycling, as specified, and to the maximum extent economically feasible.

[EDIT TO SUIT PROJECT AND LOCATION. SEE APPENDIX C – DEMOLITION MATERIALS FOR COMPREHENSIVE CHECKLIST.]

- 1. Concrete (can be crushed and graded for use as riprap, aggregate, sub-base material, or fill).
- 2. Brick (can be reused if whole; crushed for use as landscape cover, sub-base material, or fill).
- 3. Concrete block (can be reused if whole, crushed for use as sub-base material or fill).
- 4. Land clearing wood (can be chipped or shredded for use as ground cover, mulch, compost, pulp, or process fuel).
- 5. Whole buildings (can be sold or donated and either moved or dismantled).
- 6. Asphalt material (can be sorted by type for milling and recycling).
- 7. Wood (can be sorted by type and size for reuse or remanufacturing).
- 8. Precast concrete panels (can be used for erosion control or landscape features).
- 9. Windows and doors (can be salvaged).
- 10. Metal (can be separated for recycling).
- 11. Hardware (can be salvaged for reuse).
- 12. Electrical and plumbing fixtures and fittings (can be salvaged).
- (s) B. Protect and secure all stored materials.
- G C. The items listed below have unique or may have regulated disposal requirements and are to be removed and disposed of in the manner dictated by law or in the most environmentally responsible manner. Typical concerns are listed in parentheses:

[EDIT TO SUIT PROJECT AND LOCATION. SEE INTRODUCTION FOR SAMPLE HAZARDOUS WASTE LIST.]

- 1. Fluorescent light ballasts manufactured prior to 1978. (PCB).
- 2. Fluorescent lamps. (Mercury).
- 3. Refrigeration, air-conditioning, and other equipment containing refrigerants. (CFC recovery).
- 4. Batteries. (Lead, acid, mercury).
- 5. Paints, solvents, and other hazardous fluids.
- 6. Corrugated cardboard.
- 7. Asbestos based materials.
- 8. Materials with lead based finishes.
- ③ D. The following materials can be recycled in the area of the project location:

[EDIT TO SUIT PROJECT AND LOCATION. SEE APPENDIX B FOR RESOURCES.]

 E. Maintain an inventory of all removed materials and submit tracking forms for all removed materials indicating type, quantities, condition, destination, and end use.

RELATED SECTIONS

A. Section 02200 Earthwork.

02060 BUILDING DEMOLITION

[USE THIS SECTION FOR WHOLE BUILDING DISMANTLING, RECYCLING, SALVAGE, AND REUSE. COORDINATE CLOSELY WITH DRAWINGS. USE THE PROVISIONS LISTED UNDER SECTION 02050 -DEMOLITION AS APPROPRIATE.]

02070 SELECTIVE DEMOLITION

[USE THIS SECTION FOR PARTIAL OR MINOR DISMANTLING, RECYCLING, SALVAGE, AND REUSE. WHEN WASTE REDUCTION IS A PRIORITY, USE OF THIS SECTION TO SPECIFY DEMOLITION WORK MAY HELP TO EMPHASIZE WASTE REDUCTION OBJECTIVES. COORDINATE CLOSELY WITH DRAWINGS. USE THE PROVISIONS LISTED UNDER SECTION 02050 DEMOLITION AS APPROPRIATE.] A. Execute dismantling and salvage operations so as to minimize the risk of damage to the immediate environment.

RELATED SECTIONS

A. Section 01045 Cutting and Patching.

02110 SITE CLEARING

- A. Protect trees and other designated features and areas by erecting a high visibility construction fence, a minimum of 3' high. Locate fence no closer to trees than the drip line.
- B. All marketable trees designated for removal are to be sold. All other vegetation is to be ground, chipped, or shredded for mulching and composting, or where these options are not possible, for use as mill pulp or process fuel.
- 3 . C. Provide on-site locations for as much excavated rock, soil, and vegetation as possible. Provide erosion control and seeding if not immediately used.
- ③ D. Separate organic and inorganic material. [EDIT TO SUIT PROJECT.]
- E. Stockpile topsoil for final grading and landscaping. Provide erosion control and seeding if not immediately used.

02280 SOIL TREATMENT

Α.

02282 TERMITE CONTROL

ENVIRONMENTAL CONSIDERATIONS

[THIS IS AN APPROPRIATE LOCATION FOR ADDITIONAL LANGUAGE PERTAINING TO ENVIRONMENTAL ISSUES BEYOND THE SCOPE OF THIS WASTESPEC, SUCH AS THE FOLLOWING PROVISION.]

In the event that chemical treatments are used, post signs in English and Spanish in areas of application warning workers that soil treatment has been applied.

- A. Use the least toxic treatment methods and materials for rodent, termite, and vegetation control including, but not limited to, installation of physical controls.
- (3) B. Use only soil treatments which are not injurious to plants.

02282 TERMITE CONTROL

ENVIRONMENTAL CONSIDERATIONS

[THIS IS AN APPROPRIATE LOCATION FOR ADDITIONAL LANGUAGE PERTAINING TO ENVIRONMENTAL ISSUES BEYOND THE SCOPE OF THIS WASTESPEC, SUCH AS REQUIREMENTS FOR NON-CHEMICAL TERMITE CONTROL USING AN ANTI-TERMITE SAND BARRIER CAPABLE OF CONTROLLING PESTS IN THE PROJECT LOCATION.]

02500 PAVING AND SURFACING

- A. Asphalt paving: Protect excess material from contamination and return to production for reheating and/or reuse.
- B. Asphalt paving: Protect excess material from contamination and reuse on-site for walkways, patching, ditch beds, speed bumps, or curbs.

02900 LANDSCAPING

ENVIRONMENTAL CONSIDERATIONS

[THIS IS AN APPROPRIATE LOCATION FOR ADDITIONAL LANGUAGE PERTAINING TO ENVIRONMENTAL ISSUES BEYOND THE SCOPE OF THIS WASTESPEC, SUCH AS THE FOLLOWING PROVISIONS.]

- A. Integrated Pest Management is to be used for the control of undesirable insects. Broad spectrum pesticides are prohibited.
- B. Except where specified or approved by the [DESIGNER] chemical landscape treatments are prohibited. Organic methods are to be used and exhausted before consideration of chemical treatments.
- C. Where choices exist, select landscaping that [EDIT TO SUIT PROJECT AND LOCATION] minimizes maintenance requirements and uses materials diverted from waste stream, for example, composted sludge or food waste, tree trimmings, shredded paper, and agricultural wastes.
- A. Assess suitability of site for application of pulverized gypsum waste as soil amendment. Apply gypsum waste in accordance with the results and specified landscape treatment.
- B. Protect existing and proposed landscape features, elements, and sites from damage or contamination. Coordinate with the work of other trades to reduce waste, for example, damage or loss caused by soil compaction, mixing of waste, overspray, or run-off from cleaning operations.
- ③ C. Separate and recycle or reuse the following landscape waste materials: [EDIT TO SUIT PROJECT] nylon straps, wire, ball wrap, burlap, wood stakes, metal stakes.

- END OF DIVISION -

-

	– DIVISION 3 –				
	CONCRETE				
AND SECT COORDIN 00000 DIV 1 01010 01094 01500	THE FOLLOWING RELATED SPECIFICATION DOCUMENTS TONS FOR TECHNICAL SUPPORT, PROCEDURES, AND ATION WHEN USING THIS WASTESPEC DIVISION: DOCUMENTS GENERAL REQUIREMENTS SUMMARY OF THE WORK DEFINITIONS CONSTRUCTION FACILITIES CONSTRUCTION WASTE MANAGEMENT				
DIVISION PROTECTI	6IGNIFICANT FACTORS IN THE GENERATION OF WASTE IN THIS DIVISION INCLUDE PACKING MATERIALS, FIELD CONDITIONS, PROTECTION, TEMPORARY BRACING, FORMWORK, AND HAZARDOUS FLUIDS.				
PRODUCT	THIS DIVISION HAS GOOD POTENTIAL FOR THE INCORPORATION OF PRODUCTS AND MATERIALS WITH RECYCLED CONTENT. SEE APPENDIX E FOR RESOURCES.				
· · · · · · · · · · · · · · · · · · ·	HE FOLLOWING OR SIMILAR HEADINGS, INSERT LE STATEMENTS.				
PART 1 GENE	RAL				
RELATED	SECTIONS				
A .	Section 01500 Construction Facilities.				
В.	Section 01505 Construction Waste Management.				
PART 2 PROD	UCTS				
ENVIRONI	MENTAL CONSIDERATIONS				
LANGU THE SC	[THIS IS AN APPROPRIATE LOCATION FOR ADDITIONAL LANGUAGE PERTAINING TO ENVIRONMENTAL ISSUES BEYOND THE SCOPE OF THIS WASTESPEC, SUCH AS THE FOLLOWING PROVISIONS.]				
	Portland cement manufactured in a kiln fueled by hazardous waste shall be restricted. Maintain a record of source for each batch. [EDIT TO SUIT PROJECT.]				

CONCRETE

49

ļ

- 1. Supplier shall certify that no hazardous waste is used in the fuel mix or raw materials. [OR:]
- Supplier shall certify that the hazardous waste is nuetralized by the manufacturing process and that no additional pollutants are discharged.
- B. The use as a form release agent of any substance which has not been specifically manufactured for that purpose is prohibited.

[FLY ASH AND SILICA FUME ARE INDUSTRIAL WASTE PRODUCTS KNOWN AS POZZOLANS WHICH CAN SUPPLEMENT OR PARTIALLY SUBSTITUTE FOR THE CEMENT CONTENT IN A CONCRETE MIX. FOR STANDARDS REFER TO ASTM C 618-91.] [OR INSERT PROVISIONS UNDER MANUFACTURERS/PRODUCTS.]

PART 3 EXECUTION

WASTE MANAGEMENT

- A. Separate and recycle waste materials in accordance with the Waste Management Plan and to the maximum extent economically feasible.
- B. Place materials defined as hazardous or toxic waste in designated containers.
- (•) C. Use trigger operated spray nozzles for water hoses.
- B. Use the least toxic sealants, adhesives, sealers, and finishes necessary to comply with the requirements of this section.

SPECIFIC SECTIONS

[INSERT THE FOLLOWING ADDITIONAL PROVISIONS UNDER PART 3 EXECUTION, WASTE MANAGEMENT, UNLESS OTHERWISE NOTED.]

03300 CAST-IN-PLACE CONCRETE

- A. Use reusable forms to the maximum extent economically feasible. Clean all forms immediately after removal.
- B. Incorporate crushed concrete or masonry materials in sub-base to the maximum extent economically feasible in accordance with sub-base specifications.
- ③ C. Before concrete pours, designate locations or uses for excess concrete. Options include: [EDIT THE FOLLOWING TO SUIT PROJECT:] additional paving, post footing anchorage, swale riprap reinforcing, mud slab, flowable fill, footing bottom, retaining

wall footing ballast, storm structure covers, underground utility pipe kickers, storm pipe flared end section, toe wash protection, and shoulder and toe outfall restraints for temporary erosion pipes.

- ③ D. Before concrete pours, designate a location for cleaning out concrete trucks. Options include:
 - 1. Company owned site for that purpose (meeting environmental standards).
 - 2. Remote on-site area to be paved later in project.
- ③ E. Carefully coordinate the specified concrete work with weather conditions.

[SOME ADMIXTURES ARE INCOMPATIBLE IN CERTAIN CONDITIONS, FOR EXAMPLE, CALCIUM CHLORIDE. OFTEN ADDED IN COLD WEATHER IT AFFECTS COLORED CONCRETE. IN SOME APPLICATIONS CHLORIDES ARE PROHIBITED.]

F. Check concrete within 24 hours of placement for flatness, levelness, and other specified tolerances. Adjust formwork and placement techniques on subsequent pours to achieve specified tolerances.

03410 STRUCTURAL PRECAST CONCRETE

- A. Attendance at a pre-fabrication conference in accordance with the Waste Management Plan and Section 01200 Project Meetings is a requirement of this section.
- (3) B. Store materials in a safe, dry, above ground location.
- ③ C. Prevent contact with material that may cause corrosion, discoloration, or staining.
- ③ D. Set aside, sort, and protect substandard and damaged precast concrete products. Provide for delivery to or collection by alternative end user, e.g., for secondary use as foot bridges or stream bank reinforcement.

[ACC (AUTOCLAVED CELLULAR CONCRETE) IS ENTERING THE U.S. MARKET. IT IS A LIGHTWEIGHT STRUCTURAL MATERIAL WITH GOOD INSULATING VALUES. IT MAY PROVIDE ON-SITE WASTE REDUCTION OPPORTUNITIES BECAUSE OF ITS WORKABILITY.]

– END OF DIVISION –

CONCRETE

- DIVISION 4 -

MASONRY

REFER TO THE FOLLOWING RELATED SPECIFICATION DOCUMENTS AND SECTIONS FOR TECHNICAL SUPPORT, PROCEDURES, AND COORDINATION WHEN USING THIS WASTESPEC DIVISION:

00000 DOCUMENTS

DIV 1 GENERAL REQUIREMENTS

01010 SUMMARY OF THE WORK

01094 DEFINITIONS

01500 CONSTRUCTION FACILITIES

01505 CONSTRUCTION WASTE MANAGEMENT

SIGNIFICANT FACTORS IN THE GENERATION OF WASTE IN THIS DIVISION INCLUDE PACKING MATERIALS, FIELD CONDITIONS, TEMPORARY BRACING, PROTECTION, SKILL LEVELS, AND ESTIMATING ERRORS.

UNDER THE FOLLOWING OR SIMILAR HEADINGS, INSERT APPLICABLE STATEMENTS.

PART 1 GENERAL

SYSTEM DESCRIPTION

[UNIQUE MASONRY SYSTEMS, MODULES, OR FEATURES REQUIRING SPECIAL TECHNIQUES OR COORDINATION SHOULD BE NOTED AND DESCRIBED.]

RELATED SECTIONS

- A. Section 01500 Construction Facilities.
- B. Section 01505 Construction Waste Management.

PART 2 PRODUCTS

ENVIRONMENTAL CONSIDERATIONS

[THIS IS AN APPROPRIATE LOCATION FOR ADDITIONAL LANGUAGE PERTAINING TO ENVIRONMENTAL ISSUES BEYOND THE SCOPE OF THIS WASTESPEC, SUCH AS THE FOLLOWING PROVISIONS.] Materials used in the manufacture of masonry CMU's shall incorporate bottom ash, fly ash, and recycled aggregate.

Materials used in the manufacture of clay brick may/shall [EDIT] incorporate contaminated waste which is neutralized or otherwise rendered inert by a manufacturing process which does not discharge additional pollutants.

[OR INSERT PROVISIONS UNDER MANUFACTURERS/PRODUCTS.]

PART 3 EXECUTION

A.

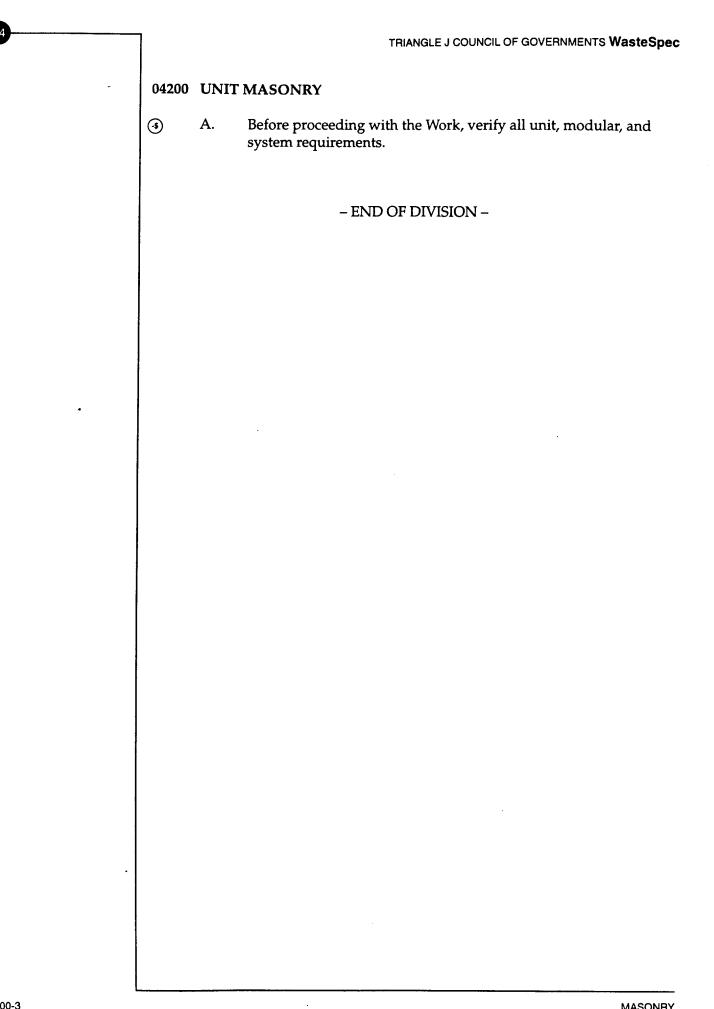
В.

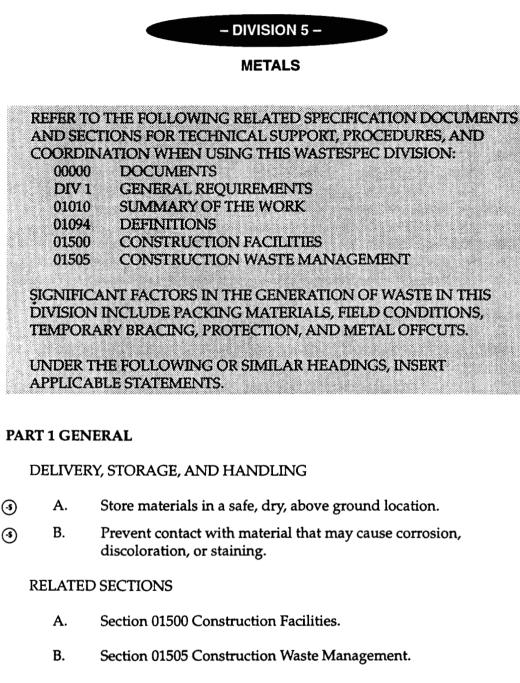
WASTE MANAGEMENT

- A. Separate and recycle waste materials in accordance with the Waste Management Plan and to the maximum extent economically feasible.
- B. Place materials defined as hazardous or toxic waste in designated containers.
- (3) C. Use trigger operated spray nozzles for water hoses.
- ③ D. Fold up metal banding, flatten, and place in designated area for recycling.
- ③ E. Collect wood packing shims and pallets and place in designated area.
- F. Place unused mixed mortar in designated locations where lower strength mortar meets the requirements for bulk fill, for example, use as retaining wall footing ballast, cavity fill at grade, or underground utility pipe kickers.
- G. Separate masonry waste and place in designated area for use as structural fill.
- (3) H. Separate selected masonry waste and excess for landscape uses, either whole or crushed as ground cover.
- I. Protect all installed masonry from damage and staining. Cover immediate ground area with materials that do not compromise termite treatment.
- J. Use the least toxic sealants, adhesives, sealers, and finishes necessary to comply with the requirements of this section.

SPECIFIC SECTIONS

[INSERT THE FOLLOWING ADDITIONAL PROVISIONS UNDER PART 3 EXECUTION, WASTE MANAGEMENT, UNLESS OTHERWISE NOTED.]





PART 2 PRODUCTS

ENVIRONMENTAL CONSIDERATIONS

[THIS IS AN APPROPRIATE LOCATION FOR ADDITIONAL LANGUAGE PERTAINING TO ENVIRONMENTAL ISSUES BEYOND THE SCOPE OF THIS WASTESPEC, SUCH AS THE FOLLOWING PROVISION.]

A. Where choices exist, preference is to be given to products and

materials with [EDIT TO SUIT PROJECT] recycled content or resource efficient characteristics [EDIT TO SUIT PROJECT].

PART 3 EXECUTION

WASTE MANAGEMENT

- A. Separate and handle general construction waste in accordance with the Waste Management Plan.
- B. Separate for recycling and place in designated containers the following metal waste in accordance with the Waste Management Plan and local recycler standards: [EDIT LIST TO SUIT PROJECT] steel, iron, galvanized steel, galvanized sheet steel, stainless steel, aluminum, copper, zinc, lead, brass, and bronze.
- ③ C. Fold up metal banding, flatten, and place in designated area.
- B D. Use the least toxic primers and sealers necessary to comply with the requirements of this section.

SPECIFIC SECTIONS

[SECTIONS FOR WHICH THE SAME ADDITIONAL PROVISIONS ARE APPLICABLE ARE SHOWN GROUPED. INSERT THE FOLLOWING ADDITIONAL PROVISIONS UNDER PART 3 EXECUTION, WASTE MANAGEMENT, UNLESS OTHERWISE NOTED.]

05120 STRUCTURAL STEEL05500 METAL FABRICATIONS05510 METAL STAIRS

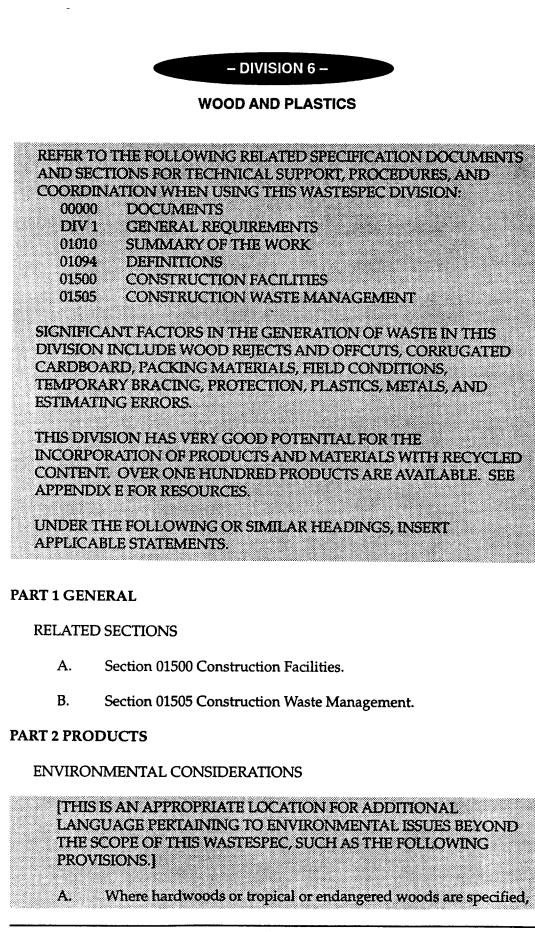
ENVIRONMENTAL CONSIDERATIONS

[THIS IS AN APPROPRIATE LOCATION FOR ADDITIONAL LANGUAGE PERTAINING TO ENVIRONMENTAL ISSUES BEYOND THE SCOPE OF THIS WASTESPEC, SUCH AS THE FOLLOWING PROVISION.]

A. The work of this section shall be manufactured or fabricated from metals with X% recycled content. [EDIT TO SUIT PROJECT.]

[DESIGNING TO ACCOMMODATE EARLY INSTALLATION AND PROTECTION OF PERMANENT STAIRS, HANDRAILS, AND TREADS MAY AVOID NECESSITY FOR TEMPORARY WORK.]

- END OF DIVISION -



		only those with written certification of sourcing from sustainably managed forests will be accepted. Acceptable certifiers are: [EDIT TO SUIT PROJECT.]
	TOEN	ER KNOWN AND SUSTAINABLY HARVESTED ALTERNATIVES VDANGERED AND UNAVAILABLE SPECIES CAN BE SPECIFIED. IFY REUSE OF EXISTING OR SALVAGED ITEMS IF RELEVANT.]
	В.	Where choices exist, preference is to be given to products and materials with [EDIT TO SUIT PROJECT] recycled content or resource efficient characteristics [EDIT TO SUIT PROJECT].
PART	' 3 EXEC	CUTION
w	ASTE N	IANAGEMENT
	OFCO	RUGATED CARDBOARD IS ONE OF THE LARGEST SOURCES ONSTRUCTION WASTE. CHECK YOUR SPECIFIC PROJECT TION FOR RECYCLING OPTIONS AND REGULATIONS.]
<u>ی</u>	А.	Separate corrugated cardboard in accordance with the Waste Management Plan and place in designated areas for recycling.
	WAST	DD IS ONE OF THE LARGEST SOURCES OF CONSTRUCTION TE. CHECK YOUR SPECIFIC PROJECT LOCATION FOR CLING OPTIONS, MARKETS, AND REGULATIONS.]
3	B.	Do not burn scrap at the project site.
3	C.	Separate wood waste in accordance with the Waste Management Plan and place in designated areas in the following categories for recycling: [EDIT TO SUIT PROJECT AND LOCATION.]
		1. Solid wood/ softwood/ hardwood. [EDIT TO SUIT PROJECT]
		2. Composite wood, (for example, plywood, OSB, LVL, I-Joist, parallel strand, MDF, particleboard). [EDIT TO SUIT PROJECT]
		3. Treated, painted, or contaminated wood.
3	D.	Separate wood waste in accordance with the Waste Management Plan and place in designated areas in the following categories for re-use on site: [EDIT TO SUIT PROJECT]
		1. Sheet materials larger than [2 square feet][SPECIFY SIZE].
		2. Framing members larger than [24"][SPECIFY SIZE].
		3. Multiple offcuts of any size larger than [12"][SPECIFY SIZE].

58

Į

.

.

- ③ E. Set aside damaged wood for acceptable alternative uses, for example use as bracing, blocking, cripples, or ties.
- F. Sequence work to minimize use of temporary HVAC to dry out building and control humidity.
- G. Use the least toxic sealants, adhesives, sealers, and finishes necessary to comply with the requirements of this section.

SPECIFIC SECTIONS

[SECTIONS FOR WHICH THE SAME ADDITIONAL PROVISIONS ARE APPLICABLE ARE SHOWN GROUPED. INSERT THE FOLLOWING ADDITIONAL PROVISIONS UNDER PART 3 EXECUTION, WASTE MANAGEMENT, UNLESS OTHERWISE NOTED.]

06100 ROUGH CARPENTRY 06170 PREFABRICATED STRUCTURAL WOOD

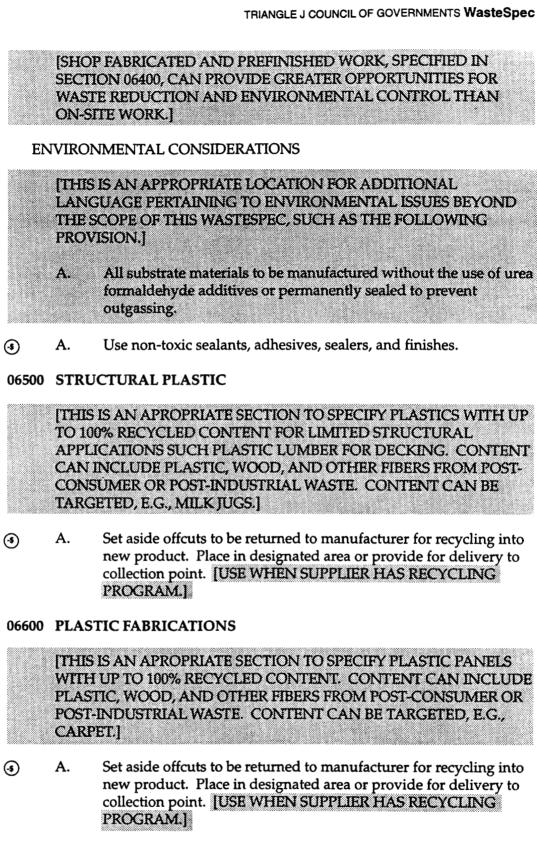
ENVIRONMENTAL CONSIDERATIONS

[THIS IS AN APPROPRIATE LOCATION FOR ADDITIONAL LANGUAGE PERTAINING TO ENVIRONMENTAL ISSUES BEYOND THE SCOPE OF THIS WASTESPEC, SUCH AS THE FOLLOWING PROVISIONS.]

- A. Vertical studs to be of engineered wood, e.g., finger jointed studs.
- B. Beams and girders to be of engineered wood, e.g., LVL, parallel strand.
- C. Long span joists to be of engineered wood, e.g., wood I-joists, truss joists.
- A. Store, protect, handle, and install prefabricated structural elements strictly in accordance with manufacturer's instructions. Keep products off the ground and protected. Pay particular attention to requirements for stacking, lifting, bracing, cutting, notching, and special fastening requirements.
- ③ B. Fold up metal banding, flatten, and place in designated area for recycling.
- Store separated reusable wood waste convenient to cutting station and area of work.

06200 FINISH CARPENTRY

06400 ARCHITECTURAL WOODWORK



- END OF DIVISION -



THERMAL AND MOISTURE PROTECTION

REFER TO THE FOLLOWING RELATED SPECIFICATION DOCUMENTS AND SECTIONS FOR TECHNICAL SUPPORT, PROCEDURES, AND COORDINATION WHEN USING THIS WASTESPEC DIVISION: 00000 DOCUMENTS DIV 1 GENERAL REOUIREMENTS 01010 SUMMARY OF THE WORK 01094 DEFINITIONS CONSTRUCTION FACILITIES 01500 01505 CONSTRUCTION WASTE MANAGEMENT SIGNIFICANT FACTORS IN THE GENERATION OF WASTE IN THIS DIVISION INCLUDE HAZARDOUS SOLIDS AND LIQUIDS, PACKING MATERIALS, FIELD CONDITIONS, PROTECTION, INSULATION, PLASTICS, METALS, AND ROOFING WASTE. THIS DIVISION HAS VERY GOOD POTENTIAL FOR THE INCORPORATION OF PRODUCTS AND MATERIALS WITH RECYCLED CONTENT. OVER ONE HUNDRED PRODUCTS ARE AVAILABLE. SEE APPENDIX E FOR RESOURCES. UNDER THE FOLLOWING OR SIMILAR HEADINGS. INSERT

APPLICABLE STATEMENTS.

PART 1 GENERAL

RELATED SECTIONS

- A. Section 01500 Construction Facilities.
- B. Section 01505 Construction Waste Management.

PART 2 PRODUCTS

A.

ENVIRONMENTAL CONSIDERATIONS

[THIS IS AN APPROPRIATE LOCATION FOR ADDITIONAL LANGUAGE PERTAINING TO ENVIRONMENTAL ISSUES BEYOND THE SCOPE OF THIS WASTESPEC, SUCH AS THE FOLLOWING PROVISIONS.]

Where choices exist, preference is to be given to products and materials with [EDIT TO SUIT PROJECT] recycled content or

resource efficient characteristics [EDIT TO SUIT PROJECT].

- B. In the selection of the products and materials of this section preference will be given to those with the following characteristics: [EDIT TO SUIT SECTION:]
 - 1. Water based.
 - 2. Water soluble.
 - 3. Water clean-up.
 - 4. Non-flammable.
 - 5. Biodegradable.
 - 6. Low Volatile Organic Compound (VOC) content.
 - 7. Manufactured without compounds which contribute to ozone depletion in the upper atmosphere.
 - Manufactured without compounds which contribute to smog in the lower atmosphere.
 - 9. Does not contain methylene chloride.
 - 10. Does not contain chlorinated hydrocarbons.
 - 11. Recycled content: 100% Post-consumer or Post-industrial
 - Waste. [EDIT TO SUIT PROJECT.]
 - 12. Recycled content: X% [EDIT TO SUIT PROJECT] Waste

PART 3 EXECUTION

WASTE MANAGEMENT

[CORRUGATED CARDBOARD IS ONE OF THE LARGEST SOURCES OF CONSTRUCTION WASTE. CHECK YOUR SPECIFIC PROJECT LOCATION FOR RECYCLING OPTIONS AND REGULATIONS.]

- A. Separate corrugated cardboard in accordance with the Waste Management Plan and place in designated areas for recycling.
- B. Fold up metal banding, flatten, and place in designated area for recycling.
- ③ C. Use trigger operated spray nozzles for water hoses.
- D. Return solvent and oil soaked rags for contaminant recovery and laundering or for proper disposal.
- E. Use the least toxic sealants, adhesives, sealers, and finishes necessary to comply with the requirements of this section.

SPECIFIC SECTIONS

[SECTIONS FOR WHICH THE SAME ADDITIONAL PROVISIONS ARE APPLICABLE ARE SHOWN GROUPED. INSERT THE FOLLOWING ADDITIONAL PROVISIONS UNDER PART 3 EXECUTION, WASTE MANAGEMENT, UNLESS OTHERWISE NOTED.]

07100 WATERPROOFING

A. Where choices exist, preference is to be given to coatings which are water based and require water clean up.

07200 INSULATION

ENVIRONMENTAL CONSIDERATIONS

[THIS IS AN APPROPRIATE LOCATION FOR ADDITIONAL LANGUAGE PERTAINING TO ENVIRONMENTAL ISSUES BEYOND THE SCOPE OF THIS WASTESPEC, SUCH AS THE FOLLOWING PROVISIONS.]

- A. The use of insulation products manufactured with CFC's as blowing agents is prohibited.
- B. Where choices exist in the provision of glass fiber insulation, preference is to be given to the following characteristics: [EDIT TO SUIT PROJECT.]
 - 1. Low or no formaldehyde emissions.
 - 2. Post-consumer recycled content.

[CELLULOSE INSULATION TYPICALLY HAS A HIGH RECYCLED CONTENT AND LOW TOXICITY FIRE AND INSECT TREATMENTS.]

- A. Plan and coordinate the insulation work to minimize the generation of offcuts and waste. Sequence the work to maximize use of insulation offcuts and waste.
- B. Where choices exist in the provision of glass fiber insulation, preference is to be given to the following characteristics: [EDIT TO SUIT PROJECT.]
 - 1. Suppliers who take back waste for reuse or recycling.

07300 SHINGLES AND ROOFING TILES

A. Separate waste organic and glass fiber shingle and felt as required by local recycling facilities and provide for delivery to collection facility. Ensure no contamination with nails, staples, accessories, or other materials.

07400 MANUFACTURED ROOFING AND SIDING 07500 MEMBRANE ROOFING

[MEMBRANE SYSTEMS MAY GENERATE LESS HAZARDOUS WASTE AND OTHER WASTE THAN BUILT-UP ROOFING.]

07600 FLASHING AND SHEET METAL07610 SHEET METAL ROOFING

 A. Separate metal waste in accordance with the Waste Management Plan and place in designated areas for recycling.

07900 JOINT SEALERS

- A. Close and seal tightly all partly used sealant containers and store protected in well ventilated fire-safe area at moderate temperature.
- ③ B. Place used sealant tubes and other containers in areas designated for hazardous materials.

- END OF DIVISION -



DOORS AND WINDOWS

REFER TO THE FOLLOWING RELATED SPECIFICATION DOCUMENTS AND SECTIONS FOR TECHNICAL SUPPORT, PROCEDURES, AND COORDINATION WHEN USING THIS WASTESPEC DIVISION:

00000 DOCUMENTS

DIV 1 GENERAL REQUIREMENTS

01010 SUMMARY OF THE WORK

01094 DEFINITIONS

01500 CONSTRUCTION FACILITIES

01505 CONSTRUCTION WASTE MANAGEMENT

SIGNIFICANT FACTORS IN THE GENERATION OF WASTE IN THIS DIVISION INCLUDE CORRUGATED CARDBOARD, PACKING MATERIALS, FIELD CONDITIONS, PROTECTION, AND ORDERING OR DELIVERY ERRORS.

THIS DIVISION HAS GOOD POTENTIAL FOR THE INCORPORATION OF PRODUCTS AND MATERIALS WITH RECYCLED CONTENT. SEE APPENDIX E FOR RESOURCES.

UNDER THE FOLLOWING OR SIMILAR HEADINGS, INSERT APPLICABLE STATEMENTS.

PART 1 GENERAL

RELATED SECTIONS

- A. Section 01500 Construction Facilities.
- B. Section 01505 Construction Waste Management.

PART 2 PRODUCTS

ENVIRONMENTAL CONSIDERATIONS

[THIS IS AN APPROPRIATE LOCATION FOR ADDITIONAL LANGUAGE PERTAINING TO ENVIRONMENTAL ISSUES BEYOND THE SCOPE OF THIS WASTESPEC, SUCH AS THE FOLLOWING PROVISION.]

A. Where choices exist, preference is to be given to products and materials with [EDIT TO SUIT PROJECT] recycled content or resource efficient characteristics [EDIT TO SUIT PROJECT].

[SPECIFY REUSE OF EXISTING OR SALVAGE ITEMS IF RELEVANT.]

PART 3 EXECUTION

WASTE MANAGEMENT

 A. Provide covered storage area to protect materials and products from sunlight, moisture, staining, and impact or other damage.

[CORRUGATED CARDBOARD IS ONE OF THE LARGEST SOURCES OF CONSTRUCTION WASTE. CHECK YOUR SPECIFIC PROJECT LOCATION FOR RECYCLING OPTIONS AND REGULATIONS.]

- B. Separate corrugated cardboard in accordance with the Waste Management Plan and place in designated areas for recycling.
- ③ C. Place materials defined as hazardous or toxic waste in designated containers.
- D. Use the least toxic sealants, adhesives, sealers, and finishes necessary to comply with the requirements of this section.
- E. Close and seal tightly all partly used sealant containers and store protected in well ventilated fire-safe area at moderate temperature.
- F. Place used sealant tubes and other containers in areas designated for hazardous materials.

SPECIFIC SECTIONS

[SECTIONS FOR WHICH THE SAME ADDITIONAL PROVISIONS ARE APPLICABLE ARE SHOWN GROUPED. INSERT THE FOLLOWING ADDITIONAL PROVISIONS UNDER PART 3 EXECUTION, WASTE MANAGEMENT, UNLESS OTHERWISE NOTED.]

```
08100 METAL DOORS AND FRAMES
08200 WOOD AND PLASTIC DOORS
08300 SPECIAL DOORS
08400 ENTRANCES AND STOREFRONTS
```

- (s) A. Separate wood and metal spreader bars for reuse or recycling.
- (s) B. Separate protective materials for reuse or recycling.

```
08500 METAL WINDOWS
08600 WOOD AND PLASTIC WINDOWS
08800 GLAZING
08900 GLAZED CURTAIN WALLS
```

[THE GLASS WASTE GENERATED BY THE WORK OF THESE SECTIONS MAY NOT BE COMPATIBLE WITH TYPICAL GLASS CONTAINER RECYCLING. CHECK YOUR PROJECT LOCATION FOR RECYCLING STANDARDS.]

(s) A. Separate protective materials for reuse or recycling.

- END OF DIVISION -

67

- DIVISION 9 -

FINISHES

REFER TO THE FOLLOWING RELATED SPECIFICATION DOCUMENTS AND SECTIONS FOR TECHNICAL SUPPORT, PROCEDURES, AND COORDINATION WHEN USING THIS WASTESPEC DIVISION:

- 00000 DOCUMENTS
- DIV 1 GENERAL REQUIREMENTS
- 01010 SUMMARY OF THE WORK
- 01094 DEFINITIONS
- 01500 CONSTRUCTION FACILITIES
- 01505 CONSTRUCTION WASTE MANAGEMENT

SIGNIFICANT FACTORS IN THE GENERATION OF WASTE IN THIS DIVISION INCLUDE GYPSUM BOARD, CORRUGATED CARDBOARD, PACKING MATERIALS, HAZARDOUS SOLIDS AND FLUIDS, FIELD CONDITIONS, PROTECTION, AND FLOORING OFFCUTS.

THIS DIVISION HAS VERY GOOD POTENTIAL FOR THE INCORPORATION OF PRODUCTS AND MATERIALS WITH RECYCLED CONTENT. OVER ONE HUNDRED PRODUCTS ARE AVAILABLE. SEE APPENDIX E FOR RESOURCES.

UNDER THE FOLLOWING OR SIMILAR HEADINGS, INSERT APPLICABLE STATEMENTS.

PART 1 GENERAL

RELATED SECTIONS

- A. Section 01500 Construction Facilities.
- B. Section 01505 Construction Waste Management.

PART 2 PRODUCTS

ENVIRONMENTAL CONSIDERATIONS

[THIS IS AN APPROPRIATE LOCATION FOR ADDITIONAL LANGUAGE PERTAINING TO ENVIRONMENTAL ISSUES BEYOND THE SCOPE OF THIS WASTESPEC, SUCH AS THE FOLLOWING PROVISION.]

A. In the selection of paints, coatings, adhesives, solvents, cleaners, lubricants, and other fluids, preference will be given to those with

the following characteristics: [EDIT TO SUIT PROJECT:]
1. Water based.
2. Water soluble.
3. Water clean-up.
4. Non-flammable.
5. Biodegradable.
6. Low Volatile Organic Compound (VOC) content.
Manufactured without compounds which contribute to ozone depletion in the upper atmosphere.
 Manufactured without compounds which contribute to smog in the lower atmosphere.
9. Does not contain methylene chloride.
10.Does not contain chlorinated hydrocarbons.
11.Recycled content: 100% Post-consumer or Post-industrial Waste. [EDIT TO SUIT PROJECT.]
12 Requeled content: Y% JEDIT TO SUIT PROTECTI Waste

PART 3 EXECUTION

WASTE MANAGEMENT

ŧ	Α.	Separate and recycle offcuts and waste materials in accordance
		with the Waste Management Plan and to the maximum extent
		economically feasible.

- B. Place materials defined as hazardous or toxic waste in designated containers.
- C. Return solvent and oil soaked rags for contaminant recovery and laundering or for proper disposal.
- ③ D. Use trigger operated spray nozzles for water hoses.
- E. Use the least toxic sealants, adhesives, sealers, and finishes necessary to comply with the requirements of this section.

[THERE ARE MANY INNOVATIVE USES FOR WHOLE OR PARTIAL FINISH MATERIALS WHICH CANNOT BE USED ON-SITE. CHECK THE PROJECT LOCATION FOR COMMUNITY ORGANIZATIONS OR ENTREPRENEURS WHO HAVE USES FOR WASTE FINISH MATERIALS.]

- F. Set aside and protect the following surplus and uncontaminated waste finish materials: [EDIT TO SUIT PROJECT AND LOCATION]. Deliver to or arrange collection by employees, individuals, or organizations [EDIT TO SUIT PROJECT AND LOCATION] for verifiable re-use or re-manufacturing.
- G. Close and seal tightly all partly used sealant and adhesive containers and store protected in well ventilated fire-safe area at moderate temperature.

③ H. Place used sealant and adhesive tubes and containers in areas designated for hazardous waste.

SPECIFIC SECTIONS

[SECTIONS WITH SIMILAR WASTE CHARACTERISTICS ARE SHOWN GROUPED. INSERT THE FOLLOWING ADDITIONAL PROVISIONS UNDER PART 3 EXECUTION, WASTE MANAGEMENT, UNLESS OTHERWISE NOTED.]

09200 LATH AND PLASTER 09250 GYPSUM BOARD 09260 GYPSUM BOARD SYSTEMS

[GYPSUM BOARD IS ONE OF THE LARGEST SOURCES OF CONSTRUCTION WASTE. CHECK YOUR SPECIFIC PROJECT LOCATION FOR RECYCLING OPTIONS AND REGULATIONS.]

- A. Separate clean waste gypsum products from contaminants for recycling. Do not include wood, plastic, metal, asphalt impregnated gypsum board, or any gypsum board coated with glass fiber, vinyl, decorative paper, or other finish. Place in designated area and protect from moisture and contamination.
- B. Clean waste gypsum products are to be recycled by: [EDIT TO SUIT PROJECT AND LOCATION.]
- 3 1. Hauling to gypsum board manufacturer in lieu of landfill.
 - 2. Hauling to alternative use manufacturer in lieu of landfill.
 - Pulverizing and applying on-site as soil amendment in accordance with landscape specifications. Protect granular material from moisture.
- C. Separate metal waste in accordance with the Waste Management Plan and place in designated areas for recycling or reuse.

09300 TILE 09550 WOOD FLOORING 09650 RESILIENT FLOORING 09680 CARPET

⊛

⊕

[WASTE CARPET RECYCLING IS EVOLVING. TECHNIQUES VARY ACCORDING TO THE TYPE OF FIBER AND BACKING MATERIAL AND LOCAL RECYCLING OR COLLECTION FACILITIES.]

A. Set aside and protect offcuts and remainders greater than [2 square feet][SPECIFY SIZE] for re-use, [EDIT TO SUIT PROJECT AND LOCATION] for example, by owner, Habitat for Humanity, or animal shelter.

09800 SPECIAL COATINGS 09900 PAINTING

[LOCAL OPTIONS AND REQUIREMENTS FOR DEALING WITH THE WASTE PRODUCTS OF THESE SECTIONS VARY GREATLY AND ARE USUALLY VERY SPECIFIC. CHECK YOUR SPECIFIC PROJECT LOCATION. LANDFILLS MAY REQUIRE CONTAINERS TO BE OPEN, EMPTY, AND DRY. CLEAN CONTAINERS MAY BE REUSED OR RECYCLED, BUT CLEANING MAY BE RESTRICTED. PAINT RECYCLING MAY BE AVAILABLE LOCALLY.]

- (s) A. Use trigger operated spray nozzles for water hoses.
- B. Where choices exist, preference is to be given to coatings which have the following characteristics:
 - 1. Water based.
 - 2. Require water clean up.
 - 3. Low in Volatile Organic Compounds (VOC).
 - 4. Do not contain toxic metal pigments.
- C. Do not use kerosene or any such organic solvents to thin or clean up water based paints.
- D. Do not dispose of paints or solvents by pouring on the ground. Place in designated containers for proper disposal.
- E. Where paint recycling is available, collect all waste paint by type and provide for delivery to recycling or collection facility.

- END OF DIVISION -

TRIANGLE J COUNCIL OF GOVERNMENTS WasteSpec

- DIVISION 10 -

SPECIALTIES

REFER TO THE FOLLOWING RELATED SPECIFICATION DOCUMENTS AND SECTIONS FOR TECHNICAL SUPPORT, PROCEDURES, AND COORDINATION WHEN USING THIS WASTESPEC DIVISION:

00000 DOCUMENTS

DIV 1 GENERAL REQUIREMENTS

01010 SUMMARY OF THE WORK

01094 DEFINITIONS

01500 CONSTRUCTION FACILITIES

01505 CONSTRUCTION WASTE MANAGEMENT

SIGNIFICANT FACTORS IN THE GENERATION OF WASTE IN THIS DIVISION INCLUDE CORRUGATED CARDBOARD, PACKING MATERIALS, FIELD CONDITIONS, AND PROTECTION.

UNDER THE FOLLOWING OR SIMILAR HEADINGS, INSERT APPLICABLE STATEMENTS.

PART 1 GENERAL

RELATED SECTIONS

A. Section 01500 Construction Facilities.

B. Section 01505 Construction Waste Management.

PART 2 PRODUCTS

ENVIRONMENTAL CONSIDERATIONS

[THIS IS AN APPROPRIATE LOCATION FOR ADDITIONAL LANGUAGE PERTAINING TO ENVIRONMENTAL ISSUES BEYOND THE SCOPE OF THIS WASTESPEC, SUCH AS THE FOLLOWING PROVISION.]

> In the selection of materials and products, preference will be given to those with the following characteristics: [EDIT TO SUIT PROJECT.]

1. Recycled content: 100% Post-consumer or Post-industrial Waste. [EDIT TO SUIT PROJECT.]

	2. Recycled content: X% Post-consumer or Post-industrial Waste.
-	[EDIT TO SUIT PROJECT.]
	3. Recycled content: 100% [OTHER][EDIT TO SUIT PROJECT]
	Waste.
	 Recycled content: X% [OTHER][EDIT TO SUIT PROJECT]
	Waste.
	5. Factory applied coatings.
1	6. Powder based coatings.
•	7. Coatings with low Volatile Organic Compound (VOC) content.

PART 3 EXECUTION

WASTE MANAGEMENT

[CORRUGATED CARDBOARD IS ONE OF THE LARGEST SOURCES OF CONSTRUCTION WASTE. CHECK YOUR SPECIFIC PROJECT LOCATION FOR RECYCLING OPTIONS AND REGULATIONS.]

- A. Separate corrugated cardboard in accordance with the Waste Management Plan and place in designated areas for recycling.
- B. Separate and recycle waste materials in accordance with the Waste Management Plan and to the maximum extent economically feasible.
- ③ C. Place materials defined as hazardous or toxic waste in designated containers.
- ③ D. Supplier is to take back shipping and packing materials for re-use or recycling to the maximum extent economically feasible.
- E. Use the least toxic sealants, adhesives, sealers, and finishes necessary to comply with the requirements of this section.

SPECIFIC SECTIONS Not Used.

- END OF DIVISION -

- DIVISION 11 -

EQUIPMENT

REFER TO THE FOLLOWING RELATED SPECIFICATION DOCUMENTS AND SECTIONS FOR TECHNICAL SUPPORT, PROCEDURES, AND COORDINATION WHEN USING THIS WASTESPEC DIVISION:

- 00000 DOCUMENTS
- DIV 1 GENERAL REQUIREMENTS
- 01010 SUMMARY OF THE WORK
- 01094 DEFINITIONS
- 01500 CONSTRUCTION FACILITIES
- 01505 CONSTRUCTION WASTE MANAGEMENT

SIGNIFICANT FACTORS IN THE GENERATION OF WASTE IN THIS DIVISION INCLUDE CORRUGATED CARDBOARD, PACKING MATERIALS, HAZARDOUS FLUIDS, FIELD CONDITIONS, AND PROTECTION.

UNDER THE FOLLOWING OR SIMILAR HEADINGS, INSERT APPLICABLE STATEMENTS.

PART 1 GENERAL

RELATED SECTIONS

- A. Section 01500 Construction Facilities.
- B. Section 01505 Construction Waste Management.

PART 2 PRODUCTS

ENVIRONMENTAL CONSIDERATIONS

[THIS IS AN APPROPRIATE LOCATION FOR ADDITIONAL LANGUAGE PERTAINING TO ENVIRONMENTAL ISSUES BEYOND THE SCOPE OF THIS WASTESPEC, SUCH AS THE FOLLOWING PROVISIONS.]

In the selection of equipment, preference will be given to those with the following characteristics: [EDIT TO SUIT PROJECT.]

- 1. Recycled content: 100% Post-consumer or Post-industrial Waste. [EDIT TO SUIT PROJECT.]
- Recycled content: X% Post-consumer or Post-industrial Waste. [EDIT TO SUIT PROJECT.]

-	 Recycled content: 100% [OTHER][EDIT TO SUIT PROJECT] Waste.
	 Recycled content: X% [OTHER][EDIT TO SUIT PROJECT] Waste.
	5. Factory applied coatings.
	6. Powder based coatings.
	 Coatings and fluids with low Volatile Organic Compound (VOC) content.
	 Manufactured without compounds which contribute to ozone depletion in the upper atmosphere.
	 Manufactured without compounds which contribute to smog in the lower atmosphere.
	10.High energy efficiency.
	11.Low water consumption.
	12.Does not generate hazardous or toxic waste.
PART 3 EX	(ECUTION

WASTE MANAGEMENT

[CORRUGATED CARDBOARD IS ONE OF THE LARGEST SOURCES OF CONSTRUCTION WASTE. CHECK YOUR SPECIFIC PROJECT LOCATION FOR RECYCLING OPTIONS AND REGULATIONS.]

- A. Separate corrugated cardboard in accordance with the Waste Management Plan and place in designated areas for recycling.
- B. Separate and recycle cut-offs and waste materials in accordance with the Waste Management Plan and to the maximum extent economically feasible.
- ③ C. Place materials defined as hazardous or toxic waste in designated containers.
- D. Return solvent and oil soaked rags for contaminant recovery and laundering or for proper disposal.
- E. Supplier is to take back shipping and packing materials for re-use or recycling to the maximum extent economically feasible.

SPECIFIC SECTIONS

[SECTIONS WITH SIMILAR WASTE CHARACTERISTICS ARE SHOWN GROUPED. INSERT ADDITIONAL PROVISIONS UNDER PART 3 EXECUTION, WASTE MANAGEMENT, UNLESS OTHERWISE NOTED.]

11170 SOLID WASTE HANDLING EQUIPMENT11400 FOOD SERVICE EQUIPMENT

11450 RESIDENTIAL EQUIPMENT

[THESE SECTIONS ARE APPROPRIATE LOCATIONS FOR THE PROVISIONS LISTED ABOVE WHEN MORE SPECIFIC SECTIONS ARE NOT USED.]

[SECTION 11170 IS AN APPROPRIATE LOCATION FOR PROVISIONS WHICH ADDRESS OR COORDINATE WITH END USER WASTE REDUCTION MEASURES.]

- END OF DIVISION -

TRIANGLE J COUNCIL OF GOVERNMENTS WasteSpec



FURNISHINGS

REFER TO THE FOLLOWING RELATED SPECIFICATION DOCUMENTS AND SECTIONS FOR TECHNICAL SUPPORT, PROCEDURES, AND COORDINATION WHEN USING THIS WASTESPEC DIVISION:

00000 DOCUMENTS

- DIV 1 GENERAL REQUIREMENTS
- 01010 SUMMARY OF THE WORK
- 01094 DEFINITIONS

01500 CONSTRUCTION FACILITIES

01505 CONSTRUCTION WASTE MANAGEMENT

SIGNIFICANT FACTORS IN THE GENERATION OF WASTE IN THIS DIVISION INCLUDE CORRUGATED CARDBOARD, PACKING MATERIALS, FIELD CONDITIONS, AND PROTECTION.

THIS DIVISION HAS VERY GOOD POTENTIAL FOR THE INCORPORATION OF PRODUCTS AND MATERIALS WITH RECYCLED CONTENT. ALMOST ONE HUNDRED PRODUCTS ARE AVAILABLE. SEE APPEDIX E FOR RESOURCES.

UNDER THE FOLLOWING OR SIMILAR HEADINGS, INSERT APPLICABLE STATEMENTS.

PART 1 GENERAL

RELATED SECTIONS

- A. Section 01500 Construction Facilities.
- B. Section 01505 Construction Waste Management.

PART 2 PRODUCTS

ENVIRONMENTAL CONSIDERATIONS

[THIS IS AN APPROPRIATE LOCATION FOR ADDITIONAL LANGUAGE PERTAINING TO ENVIRONMENTAL ISSUES BEYOND THE SCOPE OF THIS WASTESPEC, SUCH AS THE FOLLOWING PROVISIONS.]

In the selection of furnishings, preference will be given to those with the following characteristics: [EDIT TO SUIT PROJECT.]

Α.

1. Recycled content: 100% Post-consumer or Post-industrial Waste. [EDIT TO SUIT PROJECT.] 2. Recycled content: X% Post-consumer or Post-industrial Waste. [EDIT TO SUIT PROJECT.] 3. Recycled content: 100% [OTHER][EDIT TO SUIT PROJECT] Waste. 4. Recycled content: X% [OTHER][EDIT TO SUIT PROJECT] Waste. 5. Factory applied coatings. 6. Powder based coatings. 7. Coatings with low Volatile Organic Compound (VOC) content. PART 3 EXECUTION WASTE MANAGEMENT **[CORRUGATED CARDBOARD IS ONE OF THE LARGEST SOURCES** OF CONSTRUCTION WASTE. CHECK YOUR SPECIFIC PROJECT LOCATION FOR RECYCLING OPTIONS AND REGULATIONS.] Separate corrugated cardboard in accordance with the Waste (5) Α. Management Plan and place in designated areas for recycling. Β. Separate and recycle cut-offs and waste materials in accordance (±5) with the Waste Management Plan and to the maximum extent economically feasible. C. Place materials defined as hazardous or toxic waste in designated (5) containers. D. (5) Supplier is to take back shipping and packing materials for re-use or recycling to the maximum extent economically feasible. (5) E. Containers and packing materials which are reusable, such as shipping blankets, are to be used in the delivery of the products and materials of this section. **IT HAS BEEN REPORTED THAT ONE MANUFACTURER HAS** FOUND THAT FURNITURE IS MORE LIKELY TO BE DAMAGED DURING REMOVAL FROM CARDBOARD BOXES THAN DURING TRANSIT.] SPECIFIC SECTIONS SECTIONS WITH SIMILAR WASTE CHARACTERISTICS ARE SHOWN GROUPED. INSERT ADDITIONAL PROVISIONS UNDER PART 3 EXECUTION, WASTE MANAGEMENT, UNLESS OTHERWISE NOTED.

12300 MANUFACTURED CASEWORK12600 FURNITURE AND ACCESSORIES

[THESE SECTIONS ARE APPROPRIATE LOCATIONS FOR THE PROVISIONS LISTED ABOVE WHEN MORE SPECIFIC SECTIONS ARE NOT USED.]

- END OF DIVISION -

79



SPECIAL CONSTRUCTION

REFER TO THE FOLLOWING RELATED SPECIFICATION DOCUMENTS AND SECTIONS FOR TECHNICAL SUPPORT, PROCEDURES, AND COORDINATION WHEN USING THIS WASTESPEC DIVISION:

00000 DOCUMENTS

DIV 1 GENERAL REQUIREMENTS

01010 SUMMARY OF THE WORK

01094 DEFINITIONS

01500 CONSTRUCTION FACILITIES

01505 CONSTRUCTION WASTE MANAGEMENT

SIGNIFICANT FACTORS IN THE GENERATION OF WASTE IN THIS DIVISION INCLUDE PACKING MATERIALS, TEMPORARY BRACING, AND PROTECTION.

UNDER THE FOLLOWING OR SIMILAR HEADINGS, INSERT APPLICABLE STATEMENTS.

PART 1 GENERAL

RELATED SECTIONS

- A. Section 01500 Construction Facilities.
- B. Section 01505 Construction Waste Management.

PART 2 PRODUCTS

ENVIRONMENTAL CONSIDERATIONS

[THIS IS AN APPROPRIATE LOCATION FOR ADDITIONAL LANGUAGE PERTAINING TO ENVIRONMENTAL ISSUES BEYOND THE SCOPE OF THIS WASTESPEC.]

PART 3 EXECUTION

WASTE MANAGEMENT

A. Separate and recycle cut-offs and waste materials in accordance with the Waste Management Plan and to the maximum extent economically feasible.

- B. Place materials defined as hazardous or toxic waste in designated containers.
- C. Return solvent and oil soaked rags for contaminant recovery and laundering or for proper disposal.
- (B) D. Use the least toxic sealants, adhesives, sealers, and finishes necessary to comply with the requirements of this section.

SPECIFIC SECTIONS Not Used.

- END OF DIVISION -



CONVEYING SYSTEMS

REFER TO THE FOLLOWING RELATED SPECIFICATION DOCUMENTS AND SECTIONS FOR TECHNICAL SUPPORT, PROCEDURES, AND COORDINATION WHEN USING THIS WASTESPEC DIVISION:

00000 DOCUMENTS

DIV 1 GENERAL REQUIREMENTS

01010 SUMMARY OF THE WORK

01094 DEFINITIONS

01500 CONSTRUCTION FACILITIES

01505 CONSTRUCTION WASTE MANAGEMENT

SIGNIFICANT FACTORS IN THE GENERATION OF WASTE IN THIS DIVISION INCLUDE PACKING MATERIALS, HAZARDOUS FLUIDS, FIELD CONDITIONS, TEMPORARY BRACING, AND PROTECTION.

UNDER THE FOLLOWING OR SIMILAR HEADINGS, INSERT APPLICABLE STATEMENTS.

PART 1 GENERAL

RELATED SECTIONS

- A. Section 01500 Construction Facilities.
- B. Section 01505 Construction Waste Management.

PART 2 PRODUCTS

ENVIRONMENTAL CONSIDERATIONS

[THIS IS AN APPROPRIATE LOCATION FOR ADDITIONAL LANGUAGE PERTAINING TO ENVIRONMENTAL ISSUES BEYOND THE SCOPE OF THIS WASTESPEC, SUCH AS THE FOLLOWING PROVISIONS.]

> In the selection of conveying systems, materials, and equipment, preference will be given to those with the following characteristics: [EDIT TO SUIT PROJECT.]

- 1. Recycled content: 100% Post-consumer or Post-industrial Waste. [EDIT TO SUIT PROJECT.]
- Recycled content: X% Post-consumer or Post-industrial Waste. [EDIT TO SUIT PROJECT.]

-	 Recycled content: 100% [OTHER][EDIT TO SUIT PROJECT] Waste.
	Recycled content: X% [OTHER][EDIT TO SUIT PROJECT]
	Waste. 5. Factory applied coatings.
	6. Powder based coatings.
	 Coatings and fluids with low Volatile Organic Compound (VOC) content.
	 Manufactured without compounds which contribute to ozone depletion in the upper atmosphere.
	Manufactured without compounds which contribute to smog in the lower atmosphere.
	10.High energy efficiency.
	11.Low Electromagnetic Field (EMF) emissions.
	12.Components do not contain or generate hazardous or toxic materials.

PART 3 EXECUTION

WASTE MANAGEMENT

- A. Separate and recycle cut-offs and waste materials in accordance with the Waste Management Plan and to the maximum extent economically feasible.
- ③ B. Place materials defined as hazardous or toxic waste in designated containers.
- (3) C. Collect and recycle waste hydraulic jack oil.
- B. Return solvent and oil soaked rags for contaminant recovery and laundering or for proper disposal.
- E. Use the least toxic lubricants, cleaners, sealants, adhesives, sealers, and finishes necessary to comply with the requirements of this section.

SPECIFIC SECTIONS Not Used.

- END OF DIVISION -

1

- DIVISION 15 -

MECHANICAL

REFER TO THE FOLLOWING RELATED SPECIFICATION DOCUMENTS AND SECTIONS FOR TECHNICAL SUPPORT, PROCEDURES, AND COORDINATION WHEN USING THIS WASTESPEC DIVISION: 00000 DOCUMENTS DIV 1 GENERAL REQUIREMENTS 01010 SUMMARY OF THE WORK 01094 DEFINITIONS 01500 CONSTRUCTION FACILITIES 01505 CONSTRUCTION WASTE MANAGEMENT

SIGNIFICANT FACTORS IN THE GENERATION OF WASTE IN THIS DIVISION INCLUDE PACKING MATERIALS, HAZARDOUS FLUIDS, FIELD CONDITIONS, METAL OFFCUTS, AND INSULATION.

UNDER THE FOLLOWING OR SIMILAR HEADINGS, INSERT APPLICABLE STATEMENTS.

PART 1 GENERAL

RELATED SECTIONS

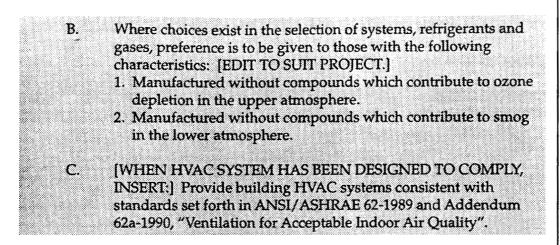
- A. Section 01500 Construction Facilities.
- B. Section 01505 Construction Waste Management.

PART 2 PRODUCTS

ENVIRONMENTAL CONSIDERATIONS

[THIS IS AN APPROPRIATE LOCATION FOR ADDITIONAL LANGUAGE PERTAINING TO ENVIRONMENTAL ISSUES BEYOND THE SCOPE OF THIS WASTESPEC, SUCH AS THE FOLLOWING PROVISIONS.]

- A. Where choices exist in the selection of solvents, lubricants, and other fluids, preference is to be given to those with the following characteristics: [EDIT TO SUIT PROJECT.]
 - 1. Water based.
 - 2. Water soluble.
 - 3. Water clean-up.
 - 4. Low Volatile Organic Compound (VOC) content.



PART 3 EXECUTION

WASTE MANAGEMENT

- A. Separate and recycle cut-offs and waste materials in accordance with the Waste Management Plan and to the maximum extent
 • economically feasible.
- B. Place materials defined as hazardous or toxic waste in designated containers.
- C. Return solvent and oil soaked rags for contaminant recovery and laundering or for proper disposal.
- (s) D. Use trigger operated spray nozzles for water hoses.
- E. Use the least toxic sealants, adhesives, lubricants, sealers, and finishes necessary to comply with the requirements of this section.
- F. Close and seal tightly all partly used sealant and adhesive containers and store protected in well ventilated fire-safe area at moderate temperature.
- G. Place used sealant and adhesive tubes and containers in areas designated for hazardous waste.

SPECIFIC SECTIONS

[SECTIONS WITH SIMILAR WASTE CHARACTERISTICS ARE SHOWN GROUPED. INSERT ADDITIONAL PROVISIONS UNDER PART 3 EXECUTION, WASTE MANAGEMENT, UNLESS OTHERWISE NOTED.]

15050 BASIC MECHANICAL MATERIALS AND METHODS

15400 PLUMBING

15500 HEATING, VENTILATING, AND AIR CONDITIONING

[THESE SECTIONS ARE APPROPRIATE LOCATIONS FOR THE PROVISIONS LISTED ABOVE WHEN MORE SPECIFIC SECTIONS ARE NOT USED.]

- END OF DIVISION -

86

TRIANGLE J COUNCIL OF GOVERNMENTS WasteSpec

- DIVISION 16 -

ELECTRICAL

REFER TO THE FOLLOWING RELATED SPECIFICATION DOCUMENTS AND SECTIONS FOR TECHNICAL SUPPORT, PROCEDURES, AND COORDINATION WHEN USING THIS WASTESPEC DIVISION: 00000 DOCUMENTS

DIV 1 GENERAL REQUIREMENTS

01010 SUMMARY OF THE WORK

01094 DEFINITIONS

01500 CONSTRUCTION FACILITIES

01505 CONSTRUCTION WASTE MANAGEMENT

SIGNIFICANT FACTORS IN THE GENERATION OF WASTE IN THIS DIVISION INCLUDE CORRUGATED CARDBOARD, PACKING MATERIALS, FIELD CONDITIONS, WIRE, METAL PANELS, PUNCHOUTS AND OFFCUTS, AND PROTECTION.

UNDER THE FOLLOWING OR SIMILAR HEADINGS, INSERT APPLICABLE STATEMENTS.

PART 1 GENERAL

RELATED SECTIONS

- A. Section 01500 Construction Facilities.
- B. Section 01505 Construction Waste Management.

PART 2 PRODUCTS

ENVIRONMENTAL CONSIDERATIONS

[THIS IS AN APPROPRIATE LOCATION FOR ADDITIONAL LANGUAGE PERTAINING TO ENVIRONMENTAL ISSUES BEYOND THE SCOPE OF THIS WASTESPEC, SUCH AS THE FOLLOWING PROVISION.]

- A. In the selection of electrical materials and equipment, preference will be given to those with the following characteristics: [EDIT TO SUIT PROJECT.]
 - Recycled content: 100% Post-consumer or Post-industrial Waste. [EDIT TO SUIT PROJECT.]
 - Recycled content: X% Post-consumer or Post-industrial Waste. [EDIT TO SUIT PROJECT.]

ELECTRICAL

- 3. Recycled content: 100% [OTHER][EDIT TO SUIT PROJECT] Waste.
- Recycled content: X% [OTHER][EDIT TO SUIT PROJECT] Waste.
- 5. Factory applied coatings.
- 6. Powder based coatings.
- 7. Coatings and fluids with low Volatile Organic Compound (VOC) content.
- 8. Manufactured without compounds which contribute to ozone depletion in the upper atmosphere.
- Manufactured without compounds which contribute to smog in the lower atmosphere.
- 10.High energy efficiency.
- 11.Low Electromagnetic Field (EMF) emissions.
- 12.Components do not contain or generate hazardous or toxic
 - materials.

PART 3 EXECUTION

WASTE MANAGEMENT

[CORRUGATED CARDBOARD IS ONE OF THE LARGEST SOURCES OF CONSTRUCTION WASTE. CHECK YOUR SPECIFIC PROJECT LOCATION FOR RECYCLING OPTIONS AND REGULATIONS.]

- A. Separate corrugated cardboard in accordance with the Waste Management Plan and place in designated areas for recycling.
- B. Separate and recycle cut-offs and waste materials in accordance with the Waste Management Plan and to the maximum extent economically feasible.
- ③ C. Place materials defined as hazardous or toxic waste in designated containers.
- B. Return solvent and oil soaked rags for contaminant recovery and laundering or for proper disposal.
- E. Use the least toxic sealants, adhesives, lubricants, sealers, and finishes necessary to comply with the requirements of this section.

SPECIFIC SECTIONS

[INSERT ADDITIONAL PROVISIONS UNDER PART 3 EXECUTION, WASTE MANAGEMENT, UNLESS OTHERWISE NOTED.]

16050 BASIC ELECTRICAL MATERIALS AND METHODS

[THIS SECTION IS AN APPROPRIATE LOCATION FOR THE PROVISIONS LISTED ABOVE WHEN SPECIFIC SECTIONS ARE NOT USED.]

- END OF DIVISION -

1

89

I

-•

TRIANGLE J COUNCIL OF GOVERNMENTS WasteSpec



Information for Bidders: Preparing Estimates on Recycling

I. Estimating the amount of recyclable waste: generation rates

One method of estimating the generation of different types of waste is to get average figures of waste generation for different construction materials. The following are estimates by material:

Corrugated cardboard	7.5% of commercial construction waste (10% of residential construction waste) is scrap corrugated cardboard.
Dimensional lumber and pallets	18% of commercial construction waste (25% of residential construction waste) is scrap dimensional lumber and pallets.
Metals	4.5% of commercial construction waste (1% of residential construction waste) is scrap metal.
Gypsum wallboard:	1/2 pound per square foot of commercial floor area (1 pound per square foot of residential floor area) becomes scrap.
Concrete	15% of commercial construction waste (4.5% of residential construction waste) is scrap concrete.

(Sources: "A New Methodology for Quantifying Construction Waste", Peter Yost and John M. Halstead, in Sustainable Construction: Proceedings of the First International Conference of CIB TG 16 (1994), University of Florida College of Architecture; Construction Materials Recycling Guidebook — A Guide to Reducing and Recycling Construction and Remodeling Waste, Metropolitan Council of the Twin Cities Area, 1993.) Another method is to look at generation rates from similar projects. Several studies have been conducted on the amount of recyclable waste generated on commercial and multi-family residential construction projects:

<u>Construction of a 5,000-square foot restaurant</u>

Construction of this restaurant generated 12,344 pounds of waste, or 2.46 pounds per square foot. This waste included the following recyclable materials:

Wood	7,440 pounds	(61% of the waste)
Cardboard	1,414 pounds	(11% of the waste)
Gypsum wallboard	500 pounds	(4% of the waste)

(Source: *Characterization of Construction Site Waste* (1993), Metro Solid Waste Department (Portland OR).)

<u>Construction of a 17-unit apartment complex using pre-cut lumber</u>
 <u>packages</u>

Construction of this apartment complex resulted in 28,434 pounds of waste, or 2 pounds per square foot. This waste included the following recyclable materials:

Wood	16,169 pounds	(57% of the waste)
Cardboard	917 pounds	(3% of the waste)
Gypsum wallboard	6,997 pounds	(25% of the waste)

(Source: *Characterization of Construction Site Waste* (1993), Metro Solid Waste Department (Portland OR).)

Six commercial renovation projects

These six commercial renovation projects averaged the following percentages of recyclable materials:

Untreated dimensional wood	5% of all project waste
Cinderblock	19% of all project waste
Concrete without rebar	22% of all project waste
Ferrous scrap	5% of all project waste

(Source: "What's in a Building?", Demolition Age, September 1993.)

 <u>Construction of one residential low-rise building and one commercial</u> low-rise building

Construction of these two buildings generated the following percentages of recyclable materials:

Wood from the residential Wood from the commercial

31% of all project waste 8% of all project waste

(Source: Metropolitan Toronto Waste Composition Study, 1991, cited in Construction Waste & Demolition Debris Recycling . . . A Primer (1993) Solid Waste Association of North America (Silver Spring MD.)

II. Estimating the amount of recyclable waste : conversion figures

Mixed Waste	350 lbs/cu yd	0.175 tons/cu yd	5.7 cu yds/ton
Wood	300 lbs/cu yd	0.15 tons/cu yd	6.7 cu yds/ton
Cardboard	100 lbs/cu yd	0.05 tons/cu yd	20 cu yds/ton
Gypsum wallboard	500 lbs/cu yd	0.25 tons/cu yd	4 cu yds/ton
Rubble	1400 lbs/cu yd	0.7 tons/cu yd	1.4 cu yds/ton

(Source: *Resource Efficient Building* (1994), Metro Solid Waste Department (Portland OR).)

III. Tips on reducing the cost of recycling

• <u>Schedule containers for collecting recyclables only when needed</u>. For example, rent a collection container for cardboard only during the latter part of construction, when the majority of cardboard waste is generated.

• <u>Be sure to understand the market specifications so that recyclable</u> <u>materials are not rejected</u>. For example, some markets for clean wood waste accept only dimensional lumber; others also accept plywood, particle board, and oriented strand board.

• Encourage scrap dealers to be flexible when possible. For example, a scrap metal dealer who initially refused to accept metal bands from around lumber was convinced to accept them when they were repeatedly folded and hit with a hammer, then put into an empty 5-gallon plastic bucket, so as to create a more dense item for transportation. (Creating these more dense bundles of metal bands also had the advantage of cutting down on injuries at the construction site.)

IV. Estimating the cost of waste management encompassing recycling

The following steps will help arrive at an estimate of the cost of construction waste management which involves recycling certain materials.

• <u>Step One: Estimate Total Project Waste and Amounts of Recyclable</u> <u>Materials.</u>

(1) Estimate the Total Project Waste in cubic yards (cy). (1) _____ cy (Use information from previous comparable projects.)

For each material to be recycled, estimate the amount of waste to be recycled. If necessary, use typical percentages of commercial construction waste provided in section I above and multiply percentage by Total Project Waste in line (1) above. Add lines as necessary.

(2a)	Recyclable material #1 (identify):	(2a) cy
(2b)	Recyclable material #2 (identify):	(2b) cy
(2c)	Recyclable material #3 (identify):	(2c) cy
(2d)	Recyclable material #4 (identify):	(2d) cy
(2e)	Recyclable material #5 (identify):	(2e) cy
(2f)	Recyclable material #6 (identify):	(2f) cy

(2) Add the total cubic yards in (2a) through (2f) above	
to get the Total Recyclable Materials Amount	(2) cy
(2) C. Line (1) (\sim (2) (\sim \sim 1) (\sim (1) (\sim \sim (1) (\sim \sim) (1)	

(3) Subtract line (2) from line (1) to get the Nonrecyclable Material Amount (3) _____ cy

• <u>Step Two: Estimate the cost of waste management if you use one</u> <u>recycling hauler</u>. (Note: This service is not available in all local areas.)

(4) If you use a hauler to collect all waste and sort out the recyclables and recycle them, then record the cost per cubic yard for this service (including all hauling, container rental, and tipping fee charges).
(4) \$ _____ /cy

(5) Multiply the cost from line (4) by line (1) to get the Net Total Cost of Waste Management using one hauler who separates out recyclables.

(5) \$ _____

• <u>Step Three: Estimate the cost of recycling if you separate materials on</u> <u>site and have them hauled separately to market.</u> (This is an alternative to Step Two.)

Estimate the cost of transporting to market each recyclable material you plan to transport using an outside hauler who provides containers. Add lines as neccesary.

(6a) Divide cubic yards of one recyclable material (identify)______from line (2) by container capacity, round off to nearest whole number (__), and multiply by container hauling cost. Add cost of container rental if not included in hauling cost.

(6b) Divide cubic yards of another recyclable material (identify)_____ from line (2) by container capacity, round off to nearest whole number (__), and multiply by container hauling cost. Add cost of container rental if not included in hauling cost.

(6c) Divide cubic yards of another recyclable material (identify)______ from line (2) by container capacity, round off to nearest whole number (__), and multiply by container hauling cost. Add cost of container rental if not included in hauling cost.

(6) Add lines (6a) through (6c).

Estimate the cost of transporting to market each recyclable material you plan to transport to market yourself. Add lines as necessary.

(7a) Divide cubic yards of recyclable material (identify)_____from line (2) by per load capacity, round off to nearest whole number (___), multiply by hours per trip (__) and per hour labor and trucking costs (\$___).

(7b) Divide cubic yards of recyclable material (identify)_____from line (2) by per load capacity, round off to nearest whole number (__), multiply by hours per trip (__) and per hour labor and trucking costs (\$___).

(7c) Divide cubic yards of recyclable material (identify)_____from line (2) by per load capacity, round off to nearest whole number (__), multiply by hours per trip (_) and per hour labor and trucking costs (\$___).

(7) Add lines (7a) through (7c)

•	
\$	
Ψ	
	\$ \$

(6a) \$ _____

(6b) \$____

(6c) \$ ___

(6) \$____

(7b) \$ _____ (7c) \$ _____

(7) \$-----

Estimate the amount of revenue to be received from selling each material in lines (8a) through (8c). Add lines as necessary.	
(8a) Multiply cubic yards of recyclable material identified in line (7a) by market price per cubic yard for that material (\$). (Use conversion table in section II above if necessary).	(8a) \$
(8b) Multiply cubic yards of recyclable material identified in line (7b) by market price per cubic yard for that material (\$). (Use conversion table in section II above if necessary).	(8b) \$
(8c) Multiply cubic yards of recyclable material identified in line (7c) by market price per cubic yard for that material (\$). (Use conversion table in section II above if necessary.)	(8c) \$
(8) Add lines (8a) though (8c).	(8) \$
(9) Subtract line (8) from line (7).	(9) \$
(10) Estimate the number of extra hours needed to sort and monitor separated waste () and multiply by per hour labor cost (\$).	d (10) \$
(11) Estimate the cost of disposing of nonrecyclable waste by multiplying the Nonrecyclable Material Amount from line (3) above by the cost per cubic yard of disposing of this waste in a landfill, including container rental, transportation, labor, and landfill tipping fee. (Use conversion figures in section II above if necessary.)	
(12) Add lines (6), (9), (10) and (11) to get the Net Total Cost of Waste Management using source separation of recyclables.	(12) \$
• Step Four: For comparison, calculate the cost of land waste.	filling all project
(13) Divide Total Project Waste in (1) above by container capacity, round off to nearest whole number, and multiply by container hauling cost (\$) to get Cost of Landfilling: \$ Add all costs for container rental and all tipping fees if not included in hauling cost to get Cost of	of the second
Landfilling All Project Waste.	(13) \$
	1

NS.

95

Ī

-

.

– Appendix B –

State, Provincial, & Puerto Rican Recycling Coordinators

(Source: *The Recyclers Directory*, Resource Recycling, Inc., August 1994)

STATE

Alabama

Michael W. Forster, Recycling Coordinator Solid Waste Branch Department of Environmental Management PO Box 301463 Montgomery, AL 36130-1463 Phone: (205) 270-5651 Fax: (205) 271-7950

Alaska David Wigglesworth, Chief Pollution Prevention Office Department of Environmental Conservation 3601 C Street, Suite 1334 Anchorage, AK 99503 Phone: (907) 273-4303 Fax: (907) 562-4026

Arizona Tammy Shreeve, Recycling Unit Manager Office of Waste Programs 3033 N. Central Avenue, 5th Floor Phoenix, AZ 85012 Phone: (602) 207-2300 Fax: (602) 207-4467

Arkansas Bill Reinhardt, Chief Recycling Coordinator Recycling Division Department of Pollution Control & Ecology PO Box 8913 Little Rock, AR 72219-8913 Phone: (501) 562-6533 Fax: (501) 562-2541

California

Dan Gorfain, Manager Markets, Research & Technology Division Integrated Waste Management Board 8800 Cal Center Drive Sacramento, CA 95826-2205 Phone: (916) 255-2320 Fax: (916) 255-2222

Colorado

Kelly Blair Roberts, Recycling Coordinator Office of Energy Conservation Governor's Office 1675 Broadway, #1300 Denver, CO 80202-4613 Phone: (303) 620-4292 Fax: (303) 620-4288

Connecticut

Kim Trella, State Recycling Coordinator Bureau of Waste Management/ Recycling Department of Environmental Protection 79 Elm Street Hartford, CT 06106 Phone: (203) 566-8722 Fax: (203) 566-4924

Delaware

Rich Von Stetten, Recycling Supervisor Delaware Solid Waste Authority PO Box 455 Dover, DE 19903-0455 Phone: (302) 739-5361 Fax: (302) 739-4287 District of Columbia Evelyn Shields, Program Manager Ermon Green, Acting Program Manager Office of Recycling Department of Public Works 65 K Street, N.E. Lower Level Washington, DC 20002 Phone: (202) 727-5887 Fax: (202) 727-5872

Florida

Ron Henricks, Environmental Administrator Solid Waste Department of Environmental Protection 2600 Blair Stone Road Tallahassee, FL 32301 Phone: (904) 922-6104 Fax: (904) 922-4939

Georgia

Paula Longo, State Recycling Coordinator Georgia Clean & Beautiful Department of Community Affairs 100 Peachtree Street, #1200 Atlanta, GA 30303 Phone: (404) 656-5534 Fax: (404) 656-6644

Hawaii

John Harder, Solid Waste Coordinator Office of Solid Waste Management Department of Health 5 Waterfront Plaza, Suite 250 500 Ala Moana Boulevard Honolulu, HI 96813 Phone: (808) 586-4240 Fax: (808) 586-4370

Idaho

Katie Sewell, Recycling Coordinator Division of Environmental Quality Department of Health and Welfare 1410 N. Hilton Boise, ID 83706 Phone: (208) 334-5860 Fax: (208) 334-0576

Illinois

Mike Collins, Director Office of Recycling & Waste Reduction Department of Energy & Natural Resources 325 W. Adams, #300 Springfield, IL 62704 Phone: (217) 524-5454 Fax: (217) 524-4177

Indiana

Tom Neltner, Recycling Coordinator Solid & Hazardous Waste Management Department of Environmental Management PO Box 6015 Indianapolis, IN 46206-6015 Phone: (317)0 232-8172 Fax: (317) 232-5539

Iowa

Tom Collins/Gaye Wiekierak DNR/Waste Management Assistance Division Wallace State Office Building 900 E. Grand Avenue Des Moines, IA 50319-0034 Phone: (515) 281-8941 Fax: (515) 281-8895

Kansas

Claud S. Shelor, Coordinator Waste Reduction, Recycling & Market Development Industrial Development Department of Commerce and Housing 700 S. W. Harrison Street, Suite 1300 Topeka, KS 66603-3712 Phone: (913) 296-3483 Fax: (913) 296-3490

Kentucky

Vicki Pettus, Manager Resource Conservation & Local Assistance Division of Solid Waste 18 Reilly Road Frankfort, KY 40601 Phone: (502) 564-6716 Fax: (502) 564-4049

Louisiana

Michael Vince Solid Waste Division Department of Environmental Quality PO Box 82178 Baton Rouge, LA 70884-2178 Phone: (504) 765-0249 Fax: (504) 765-0299

Maine

Jody Harris, Director Office of Waste Reduction & Recycling Waste Management Agency State House Station, #154 Augusta, ME 04333 Phone: (207) 287-5300 Fax: (207) 287-5425

Maryland

Lori Scozzafava, Chief Division of Recycling Department of the Environment 2500 Broening Highway Baltimore, MD 21224 Phone: (410) 631-3315 Fax: (410) 631-3321

Massachusetts

Robin Ingenthron, Director of Recycling Division of Solid Waste Management Department of Environmental Protection One Winter Street, 4th Floor Boston, MA 02108 Phone: (617) 292-5960 Fax: (617) 556-1049

Michigan

Lonnie C. Lee, Chief Resource Recovery Section Waste Management Division Department of Natural Resources PO Box 30241 Lansing, MI 48909 Phone: (517) 373-4735 Fax: (517) 373-4797

Minnesota

Kevin Johnson, Supervisor Research & Planning Office of Environmental Assistance 1350 Energy Lane, #201 St. Paul, MN 55108 Phone: (612) 649-5788 Fax: (612) 649-5749

Mississippi Tom Whitten, Director Waste Reduction/Waste Minimization Department of Environmental Quality PO Box 10385 Jackson, MS 39289 Phone: (601) 961-5241 Fax: (601) 961-5376

Missouri

Kathy Weinsaft, Recycling Coordinator Solid Waste Management Program/ Planning Unit Department of Natural Resources PO Box 176 Jefferson City, MO 65102-0176 Phone: (314) 751-5401 Fax: (314) 526-3902

Montana

Christine Kaufman, Coordinator Waste Reduction and Recycling Solid Waste Program Department of Health & Environmental Sciences Cogswell Building Helena, MT 59601 Phone: (406) 444-1430 Fax: (406) 444-1427

Nebraska

Steve Danahy, Recycling Coordinator Material Division Department of Administrative Services PO Box 94847 Lincoln, NE 68509-4847 Phone: (402) 471-2431 Fax: (402) 471-2089

Nevada

Tom Polikalas, Recycling Coordinator Waste Management Bureau 333 W. Nye Capitol Complex Carson City, NV 89710 Phone: (702) 687-5872 x 3003 Fax: (702) 885-0868

New Hampshire

Elizabeth A. Bedard, Coordinator Governor's Recycling Program Office of State Planning 2 1/2 Beacon Street Concord, NH 03301 Phone: (603) 271-1098 Fax: (603) 271-1728

New Jersey

Guy Watson, Bureau Chief Source Reduction & Market Development Division of Solid Waste Management Department of Environmental Protection & Energy 840 Bear Tavern Road Trenton, NJ 08625-0414 Phone: (609) 530-8208 Fax: (609) 530-8899

New Mexico

Judy Kowalski, Director Recycling Programs Energy, Minerals and Natural Resources 2040 S. Pacheco Street Santa Fe, NM 87505 Phone: (505) 827-5993 Fax: (505) 438-3855

New York

William C. Colden, Chief Bureau of Waste Reduction & Recycling Department of Environmental Conservation 50 Wolf Road Albany, NY 12233-4015 Phone: (518) 457-7337 Fax: (518) 457-1283

North Carolina Mary Beth Powell, Manager Solid Waste Reduction Program Office of Waste Reduction Environment, Health & Natural Resources 3825 Barrett Drive Raleigh, NC 27609 Phone: (919) 571-4100 Fax: (919) 571-4135

North Dakota

Bob Tubbs, Recycling Coordinator Department of Health Solid Waste Program PO Box 5520 Bismarck, ND 58502-5520 Phone: (701) 221-5166 Fax: (701) 221-5200

Ohio

Tom Davis, Natural Resources Administrator Division of Recycling & Litter Prevention Department of Natural Resources 1889 Fountain Square Court, Building F2 Columbus, OH 43224 Phone: (614) 265-7069 Fax: (614) 262-9387

Oklahoma

Bryce Hulsey, Recycling Coordinator Solid Waste Management Service Department of Environmental Quality 1000 N.E. 10th Street Oklahoma City, OK 73117-1299 Phone: (405) 271-4447 Fax: (405) 271-7018

Oregon

E. Patricia Vernon, Manager Solid Waste Reduction & Planning Manager Hazardous and Solid Waste Division Department of Environmental Quality 811 S.W. 6th Avenue Portland, OR 97204 Phone: (503) 229-5913 Fax: (503) 229-6977

Pennsylvania

Vince Tarentino, Solid Waste Program Specialist Recycling and Markets Bureau of Waste Management Department of Environmental Resources PO Box 8472 Harrisburg, PA 17105-8472 Phone: (717) 787-7382 Fax: (717) 787-1904

Rhode Island Janet Keller, Chief Office of Environmental Management 83 Park Street, 5th Floor Providence, RI 02903-1037 Phone: (401) 277-3434 Fax: (401) 277-2591

South Carolina Richard Chesley, Director Bureau of Solid & Hazardous Waste Department of Health & Environment 2600 Bull Street Columbia, SC 29201 Phone: (803) 734-4957 Fax: (803) 734-5199

South Dakota

Terrance Keller, Recycling Coordinator Office of Waste Management Department of Environment & Natural Resources Joe Foss Building 523 E. Capitol Avenue Pierre, SD 57501 Phone: (605) 773-3153 Fax: (605) 773-6035

Tennessee

Recycling Section Manager Division of Solid Waste Assistance Bureau of Resource Management Department of Environment and Conservation 14th Floor, L & C Tower 401 Church Street Nashville, TN 37243-0455 Phone: (615) 532-0091 Fax: (615) 532-0231

Texas

Alan Watts, Recycling Section Manager Community Recycling Programs Municipal Solid Waste Division PO Box 13087 Austin, TX 78711 Phone: (512) 239-6741 Fax: (512) 908-6763

Utah

Sonja F. Wallace, Recycling Coordinator Department of Environmental Quality PO Box 144810 Salt Lake City, UT 84114-4810 Phone: (801) 536-4400 Fax: (801) 536-4401

Vermont

Andrea Cohen, Chief Recycling & Resource Conservation Section Solid Waste Management Division Laundry Building 103 S. Main Street Waterbury, VT 05671-0407 Phone: (802) 241-3444 Fax: (802) 241-3273

Virginia

Nancy Williams, Recycling Program Manager Department of Environmental Quality PO Box 10009 Richmond, VA 23240-0009 Phone: (804) 762-4492 Fax: (804) 762-4453 00

Washington Mike Wilson Solid Waste Services Department of Ecology PO Box 47600 Olympia, WA 98504-7600 Phone: (206) 407-6100 Fax: (206) 407-6102

West Virginia

Ollie Harvey, Recycling Coordinator Division of Natural Resources Department of Conservation, Education and Litter Control 1900 Kanawha Boulevard East Charleston, WV 25305 Phone: (304) 558-3370 Fax: (304) 558-2768

Wisconsin

Kate Cooper, Recycling Coordinator Bureau of Solid & Hazardous Waste Management Department of Natural Resources PO Box 7921 Madison, WI 53704 Phone: (608) 267-7566 Fax: (608) 267-2768

Wyoming

Dianna Gentry-Hogel, State Recycling Coordinator Solid & Hazardous Waste Division Department of Environmental Quality 122 W. 25th Street Cheynne, WY 82002 Phone: (307) 777-7746 Fax: (307) 777-5973

PUERTO RICO

Antonio Rios, Recycling Coordinator Puerto Rico Solid Waste Authority Division of Recycling PO Box 40285 San Juan, PR 00940 Phone: (809) 765-7575 Fax: (809) 753-2220

CANADA

Alberta

Pat Kane Environmental Protection Services Alberta Environmental Protection 5th Floor, Oxbridge Place 9820 106th Street Edmonton, AB T5K 2J6 Phone: (403) 427-5842 Fax: (403) 422-5120

British Columbia

David Brown, Manager Municipal Waste Technology Section Environmental Protection Division Ministry of Environment, Lands and Parks 777 Broughton Street, 3rd Floor Victoria, BC V8V 1X4 Phone: (604) 387-9986 Fax: (604) 356-9974

Manitoba

Marjorie Simpson, Manager, WRAP Pollution Prevention, Environmental Management Department of Environment 139 Tuxedo Avenue, 2nd Floor, Building 3 Winnipeg, MB R3N 0H6 Phone: (204) 945-7083 Fax: (204) 945-1211

New Brunswick

Dave Silliphant, Director of Operations Department of the Environment 364 Argyle Street, 2nd Floor, Box 6000 Fredericton, NB E3B 5H1 Phone: (506) 457-4848 Fax: (506) 453-2265

Newfoundland

Ken Dominie, Director Civil/Sanitary Environmental Engineering Division Department of Environment & Lands 4th Floor, Confederation Building, West Block PO Box 8700 St. John's, NF A1B 4S6 Phone: (709) 729-5783 Fax: (709) 729-1930

Northwest Territories

Michelle Popadynec, Environmental Education Specialist Conservation, Education/Resource Development Department of Renewable Resources Box 21, Scotia Centre 600 5102 50th Avenue Yellowknife, NT X1A 3S8 Phone: (403) 873-7134 Fax: (403) 873-0221

Nova Scotia Mike LeBlanc, Assistant Director Management Branch Department of the Environment 5151 Terminal Road, 5th Floor PO Box 2107 Halifax, NS B3J 3B7 Phone: (902) 424-2572 Fax: (902) 424-0503

Ontario

Bob Breeze Policies & Planning Manager Waste Reduction Office Ministry of the Environment 40 St. Clair Avenue West, 7th Floor Toronto, ON M4V 1M2 Phone: (416) 314-4642 Fax: (416) 325-4437

Prince William Island

Gerry Stewart, Solid Waste Section Supervisor Environmental Protection Division Department of Environmental Resources 11 Kent Street, Box 2000 Charlottetown, PE C1A 7N8 Phone: (902) 368-5029 Fax: (902) 368-5830

Quebec


Jean-Marc Jalbert, Chef de service Gestion des residus solides Ministere de l'Environnement et de la faune 930 chemin Ste-Foy, 2 etage Sainte-Foy, PQ G1S 2L4 Phone: (418) 644-3650 Fax: (418) 644-8957

Saskatchewan

Don Elsaesser, Supervisor Waste Reduction Unit, Municipal Branch Department of Environment & Resource Management Walter Scott Building 3085 Albert Street Regina, SK S4S 0B1 Phone: (306) 787-6209 Fax: (306) 787-0197

Yukon

Waste Management Coordinator Department of Community and Transportation Services PO Box 2703 Whitehorse, YT Y1A 2C6 Phone: (403) 667-3436 Fax: (403) 667-6109



Demolition Materials

THE FOLLOWING CHECKLIST WILL BE USEFUL WHEN PLANNING TO SALVAGE, REUSE, AND RECYCLE DEMOLITION MATERIALS. IT MAY BE COPIED FOR USE DURING A WALK-THROUGH OF THE STRUCTURE TO BE DEMOLISHED OR DURING PLAN REVIEW IN ORDER TO PREPARE A COMPREHENSIVE LIST OF MATERIALS FOR INSERTION IN THE DEMOLITION SPECIFICATION SECTIONS 02050, 02060, OR 02070.

	COMMENTS AND CONCERNS	OWNER RE-USE/RECYCLE	CONTRACTOR RE-USE/RECYCLE
Air conditioning equipment	CFC		
Air conditioning: Computer room packages	CFC		
Air conditioning: Mini central systems	CFC		
Air conditioning: Window units	CFC		
Aluminum			
Aluminum handrails			
Appliances, white goods			
Asbestos: Various possible materials	Testing, removal		
Asphalt			
Asphalt: Paving			
Asphalt: Shingles			
Batteries			
Brass			
Brick			
Bronze	•		
Cabinets			
Cable: Various			
Cardboard			
Carpet			
Cast iron: Radiators, pipes			
Cast iron			
Clay tile blocks			
Compressors	CFC		
Computer equipment			
Computers, monitors			
Concrete			
Concrete masonry units			
Decking: Wood			
Door frames: Metal			
Doors: Elevator vintage			
Doors: Heavy vault			
Doors: Thin panel and various	Non-rated		
Doors: Wood, Metal			
Ductwork			

	r	r	
Earth -		L	
Electric switchgear, feeder cables, conduit			
Electrical equipment			
Electrical: Cable			
Elevator cabs, machinery, shaft equipment, rails			
Fabric			
Fiberglass			
Fire suppresion equipment			
Fixtures & fittings: Plumbing			
Fixtures: Electrical			
Flooring: Carpet			
Flooring: Vinyl			
Flooring: Wood			
Fuel storage tanks			
Furniture: Metal			
Furniture: Metal shelving		· · · · · · · · · · · · · · · · · · ·	
Furniture: Reusable			
Furniture: Systems			
Furniture: Systems		· · · · · · · · · · · · · · · · · · ·	
Glass: Interior and exterior	······································		
Glass: Plate			
Glass: Wired, Laminated			
Glazing compound: Asbestos, lead possible	Testing		
Gutters and flashing			
Gypsum blocks			
Gypsum board			
Hardwood			
Hazardous materials			
Heavy timbers			
Inert materials: Clay tile block, cinder block			
Inert materials: Gypsum board, plaster			
Insulation			
Interior air handlers and controls			
Lamps: Fluorescent	Mercury retrieval		
Lead: Paint and other possible materials	Testing, removal		
Light bulbs	resting, removal		
Light fixtures: Decorative			
Light fixtures: Fluorescent and utility fixtures			
Light fixtures: Vintage fluorescent, incandescent	PCB Ballacto		
Marble: Toilet partitions Marble: Walls			
Metal: Brass			
Metal: Bronze			
Metal: Cable			
Metal: Cast Iron		•	
Metal: Conduit		· · · · · · · · · · · · · · · · · · ·	
Metal: Galvanized Steel			
Metal: Miscellaneous			
Metal: Steel			
Mirrors			
Other considerations:			
Paper	······		
Partitions, demountable panels			·····
Partitions: Aluminum tracks, misc framing			
PBX/ telephone equipment, conduit, cables			
comprise of a price of containing cables			

104

l

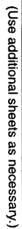
Pertoteum products Photocopy machine Photocopy machine Photocopy machine Plaster Possible lead Possible lead Possible lead Presset Presset Presset Presset Presset Presset Plaster Pla		· · · · · · · · · · · · · · · · · · ·	1	
Piping Image: Constraint of the second s	Petroleum products			
Plastic ABS Plastic: Polyshylene	Photocopy machine			
Plastic: ABS				
Plastic: Polyethylene	Plaster			
Plastic: PVC Plumbing fittings, facets, etc. Possible lead waste pipes Pressure treated wood Pressure treated wood Passible lead waste pipes Pumps Radioactive materials Raised access flooring Roofing: Asphalt and stone Roofing: Membrane, various Roofing: Metal Rubber Sand Sheet metal: Miscellaneous Software, floppy discs Discs recyclable Standpipe Steel Steel: Heavy Steel Steel: Stardpipe Steel: Stardpipe Steel: Stards and misc framing Steel: Stards and misc framing Steel: Studs and misc framing Store Textules Transformers PCB Transformers Vinyl Water fountains Windows: Wood frames, cast iron weights	Plastic: ABS			•
Plastic: PVC Presume treated Possible lead waste pipes Presume treated wood Presume treated wood Presume treated wood Precast concrete Pumps Radioactive materials Radioactive materials Raised access flooring Roofing: Asphalt and stone Roofing: Asphalt and stone Roofing: Membrane, various Roofing: Membrane, various Roofing: Metal Rubber Sand Sand Software, floopy discs Discs recyclable Stathpipe Steel: Heavy Steel Steel: Heavy Steel Steel: Stars, handrails Steel: Steel Steel: Stars, handrails Steel: Steel Steel: Stars, handrails Steel: Stars Steel: Stars, handrails Steel: Steel Stone Image: Stone Texazo Image: Stone Textiles Image: Stone Transformers PCB Transformers PCB Transformers PCC Windows: Wood frames, cast iron weights Image: Steel Stee	Plastic: Polyethylene			
Plumbing fittings, faucets, etc.	Plastic: Polystyrene			
Possible lead waste pipes	Plastic: PVC			
Possible lead waste pipes	Plumbing fittings, faucets, etc.			
Pressure treated wood	Possible lead waste pipes			
Pumps				
Radioactive materials	Precast concrete			
Radioactive materials	Pumps			
Raised access flooring Image: Constraint of the second				
Rock Image: Asphalt and stone Roofing: Membrane, various Image: Asphalt and stone Roofing: Metal Image: Asphalt and stone Roofing: Metal Image: Asphalt and stone Roofing: Metal Image: Asphalt and stone Rubber Image: Asphalt and stone Sand Image: Asphalt and stone Sheet metal: Miscellaneous Image: Asphalt and stone Steel: Stars, floppy discs Image: Discs recyclable Steel: Heavy Image: Asphalt and stone Steel: Sheet Image: Asphalt and asphalt and stone Steel: Stars, handrails Image: Asphalt and asph				
Roofing: Asphalt and stoneImage: Constraint of the system of				
Roofing: Membrane, variousImage: Constraint of the second sec				
Roofing: MetalImage: Constraint of the second s				
Rubber				
Sand				
Sheet metal: Miscellaneous				
Software, floppy discsDiscs recyclableStainless steelStandpipeSteelSteel: HeavySteel: ReinforcementSteel: SheetSteel: Stairs, handrailsSteel: Studs and misc framingStoneTerrazzoTextilesToxic materialsTransformersPCBTraeted lumberTreesVinylWater fountainsWindow mounted room air conditioning unitsCFCWindows: Wood frames, cast iron weights				
Stainless steelStandpipeSteelSteel: HeavySteel: ReinforcementSteel: SheetSteel: SheetSteel: Stairs, handrailsSteel: StructuralSteel: Studs and misc framingSteel: Studs and misc framingStoneTelecommunications equipmentTerrazzoTextilesToxic materialsTreated lumberTreesVinylWater fountainsWindow mounted room air conditioning unitsCFCWindows: Wood frames, cast iron weights		Disconstable		
StandpipeSteelSteel: HeavySteel: ReinforcementSteel: SheetSteel: SheetSteel: Stairs, handrailsSteel: StructuralSteel: StructuralSteel: Studs and misc framingSteel: Studs and misc framingStoneTelecommunications equipmentTerrazzoTextilesToxic materialsTreated lumberTreesVinylWater fountainsWindow mounted room air conditioning unitsCFCWindows: Wood frames, cast iron weights		Discs recyclable		
Steel				
Steel: HeavySteel: ReinforcementSteel: SheetSteel: Stairs, handrailsSteel: Stairs, handrailsSteel: Studs and misc framingSteel: Studs and misc framingStoneTelecommunications equipmentTerrazzoTextilesToxic materialsTransformersPCBTreated lumberTreesVinylWater fountainsWindow mounted room air conditioning unitsCFCWindows: Steel framesWindows: Wood frames, cast iron weights				
Steel: ReinforcementSteel: SheetSteel: Stairs, handrailsSteel: StructuralSteel: StructuralSteel: Studs and misc framingSteel: Studs and misc framingStoneTelecommunications equipmentTerrazzoTextilesToxic materialsTransformersPCBTreated lumberTreesVinylWater fountainsWindow mounted room air conditioning unitsCFCWindows: Steel framesWindows: Wood frames, cast iron weights				
Steel: SheetSteel: Stairs, handrailsSteel: StructuralSteel: StructuralSteel: Studs and misc framingStoneTelecommunications equipmentTerrazzoTextilesToxic materialsTreated lumberTreesVinylWater fountainsWindow mounted room air conditioning unitsCFCWindows: Steel framesWindows: Wood frames, cast iron weights				
Steel: Stairs, handrailsSteel: StructuralSteel: StructuralSteel: Studs and misc framingStoneTelecommunications equipmentTerrazzoTextilesToxic materialsTransformersPCBTreated lumberTreesVinylWater fountainsWindow mounted room air conditioning unitsCFCWindows: Steel framesWindows: Wood frames, cast iron weights				
Steel: Structural				
Steel: Studs and misc framing				
StoneImage: StoneTelecommunications equipmentImage: StoneTerrazzoImage: StoneTextilesImage: StoneToxic materialsImage: StoneTransformersPCBTreated lumberImage: StoneTreesImage: StoneVinylImage: StoneWater fountainsImage: StoneWindow mounted room air conditioning unitsCFCWindows: Steel framesImage: StoneWindows: Wood frames, cast iron weightsImage: Stone				
Telecommunications equipmentImage: CFCTerrazzoImage: CFCTransformersCFCWindows: Steel framesCFCWindows: Wood frames, cast iron weightsImage: CFC				
TerrazzoImage: constraint of the second		······		
TextilesImage: CFCWindows: Steel framesCFCWindows: Wood frames, cast iron weightsImage: CFC	Telecommunications equipment			
Toxic materialsPCBTransformersPCBTreated lumberImage: Comparison of the second secon	Terrazzo			
Transformers PCB Treated lumber	Textiles			
Treated lumber	Toxic materials			
Trees	Transformers	PCB		
Vinyl Image: CFC Windows: Steel frames Image: CFC Windows: Wood frames, cast iron weights Image: CFC	Treated lumber			
Water fountains	Trees			
Water fountains	Vinyl			
Window mounted room air conditioning units CFC Windows: Steel frames				
Windows: Steel frames		CFC		
Windows: Wood frames, cast iron weights				
				·····
			· · · · · · · · · · · · · · · · · · ·	
	L			

105

Ņ

-

.



	Si	amp	ole V	Nas	te N	lan	age	me	nt P	lan				
IV. Means of kee											 II. Alternatives Type of Material		Quantity (tons)	I. Total
IV. Means of keeping recyclables free of contamination											Alternatives to Landfilling pe of Material Quantity (tons)		Landfill site	Ď
s free of contami											Destination & means of transp.		Tip fee/ton	
	a ≡										Cost of handling & transporting		including hauling, container rental, tip fees	Total cost of disposal
V. Meetings to be held to address waste management	III. Total net cost (+) or savings (-) from all alternatives to landfilling all project waste										Expected revenue & tip fee savings		Total cost/ton	
eld to ad	-) or savi dfilling al										Net			
ldress waste ma	ngs (-) from all I project waste										Cost if landfilled	Date:	Project:	From:
anagement											Comparison cost (+) or savings (-)			

– Appendix D –

D-1

1

106

– Appendix E –

Green Building Resources

Many of the resources listed below were consulted in drafting the WasteSpec.

GENERAL RESOURCES

Build America Beautiful Program

National Association of Home Builders 1201 15th Street, NW, Washington DC 20005, (800) 368-5242.

Designing With Vision: Public Building Guidelines for the 21st Century Chris Stafford, AIA, Stafford-Harris, Inc., 1992. 1916 Pike Pl., Seattle WA 98101, (206) 682-4042

Environmental Building News

A bimonthly newsletter on environmentally sustainable design and construction. Yearly subscription. RR 1, Box 161, Brattleboro, Vermont 05301, (802) 257-7300.

The Environmental Resource Guide

A collection of detailed material assessments, articles, and case studies connecting environmental awareness with building construction. Quarterly: \$200/year The American Institute of Architects 1735 New York Ave, NW, Washington DC 20006 , (202) 626-7331 (800) 365-ARCH.

"Green Building" Performance Standard Guide

American Society for Testing Materials (ASTM), 1992.

The Healthy House

In-depth look at the construction of a "healthy house," especially with respect to chemical sensitivity. Chapters are broken down into stages of building (i.e., planning, location, etc.) and building components (i.e., foundation systems, steel framing, windows and doors, etc.) Good lists of organizations and suppliers. John Bower

Carol Communications 1989.

Sustainable Construction: Proceedings of the First International Conference of the International Council for Building Research Studies and Documentation Task Group 16

Covers a wide range of topics. Over 800 pages. University of Florida College of Architecture, Center for Construction and Environment, 1994, (904)392-7502.

Sustainable Building Guidebook for the New State Office Building: A Preliminary Overview

Center for Maximum Potential Building Systems, Inc. February 1993.

SPECIFICATIONS

Architectural/Engineering Guidelines

Comprehensive specifications covering energy efficiency and other life cycle and sustainable provisions. About 110 pages.

State of Texas General Services Commission, Office of Facility Planning, 1993 Austin, Texas.

Demolition for Salvage and Reuse: Prototypical Demolition Specifications A summary of background and specifications used on a demolition project in Portland. About 25 pages. Metro Solid Waste Department, 1993

600 NE Grand Avenue, Portland, Oregon, (503) 797-1650.

Waste Reduction Specifications 1993

A collection of examples of waste reduction specifications. About 50 pages. Metro Solid Waste Department 600 NE Grand Avenue, Portland, Oregon, (503) 797-1650.

URBAN PLANNING/LAND USE/COMMUNITIES

A Pattern Language: Towns-Buildings-Construction

A design classic, illustrating patterns that work on all scales, from the reading nook to the whole city. Christopher Alexander, Sara Ishikawa, and Murray Silverstein Oxford University Press.

Design with Nature

Ian L. McHarg John Wiley & Sons, Inc., 1991 605 3rd Avenue, New York NY 10158 (212) 850-6000 or from the AIA Bookstore (800) 365-2724.

Land Use Strategies for More Livable Places: A Guidebook for Local Governments

Clear and concise guidelines for land use planning to reduce automobile use. California emphasis, but nationwide applicability. Has sample drafts of a resolution and other documents for use by local governments or community groups. Steve Weissman and Judy Corbett, Local Government Commission, 1992 909 12th Street, Suite 205, Sacramento CA 95814, (916)448-1198 (916) 448-8246 (fax). Sustainable Communities: A New Design Synthesis for Cities, Suburbs, and Towns Essays by these two leading planners and several others provide a good overview to the theory of ecologically appropriate land use. Sim Van der Ryn and Peter Calthorpe Sierra Books, 1986 2034 Fillmore Street, San Francisco CA 94115, (415) 291-1600 or from the AIA Bookstore (800) 365-2724.

WATER CONSERVATION IN SITE AND LANDSCAPE DESIGN

Design for Human Ecosystems: Landscape, Land Use, and Natural Resources Uses highly detailed case studies to illustrate principles of ecologically sensitive land use planning. John Tillman Lyle Van Nostrand Reinhold, 1985 115 Fifth Avenue, New York NY 10003, (212) 254-3232.

Energy Conserving Site Design

A collection of thirteen articles by various authors on landscape and land-use design. Fairly technical, with lots of useful information. E. Gregory McPherson, Ed. American Society of Landscape Architects, 1984 1733 Connecticut Avenue, NW, Washington DC 20009, (202) 686-2752.

Integrated Pest Management Program

General Services Administration National Capital Region Washington, DC 20407, (202) 708-6948.

Water-Efficient Technologies: A Catalog for the Residential/Light Commercial Sector

A complete guide to water-conserving plumbing fixtures and irrigation systems. Photos, detailed product descriptions, listings of product reviews and addresses for each product listed.

Colin Laird

Rocky Mountain Institute, 1991

1739 Snowmass Creek Road, Snowmass CO 81654, (303) 927-3851 (303) 927-4178 (fax).

Xeriscape Gardening: Water Conservation for the American Landscape

Comprehensive review of low water-use landscaping and strategies and regionby-region species recommendations. Useful for professionals and homeowners. Connie Ellefson, Tom Stephens, and Doug Welsh Macmillan Publishing Co.

866 Third Avenue, New York NY 10022, (212) 702-2120 (212) 605-9351 (fax).

ENERGY

Alternative Energy Sourcebook

Real Goods Trading Corporation, Published yearly 966 Mazzoni Street, Ukiah CA 95482-3471, (704) 468-9292 (800) 762-7325.

Climatic Design: Energy-Efficient Building Principles and Practices

A classic on energy-efficient and climate-responsive design. (Out of print.) Donald Watson, FAIA, Kenneth Labs McGraw-Hill, Inc., 1983 Monterey Avenue, Blue Ridge, Summit PA 17294-0850, (800) 822-8138 or from the AIA Bookstore (800) 365-2724.

Computer Program for Estimating Solar Energy in New Construction

BLAST Support Office (Army Corps of Engineers) 30 Mechanical Engineering Building 1206 W. Green Street, Urbana, IL 61801, (217) 333-3977.

Concepts and Practice of Architectural Daylighting

Somewhat technical; a thorough introduction to the basics. Fuller Moore Van Nostrand Reinhold, 1991 115 Fifth Avenue, New York NY 10003, (212) 254-3232.

Design with Climate: A Bioclimatic Approach to Architectural Regionalism

The classic text providing principles for incorporating climatic variables into building design and siting. Victor Olgyay Van Nostrand Reinhold, 1992 115 Fifth Avenue, New York NY 10003, (212) 254-3232.

Energy Design Update

The leading resource for news and developments relating to energy-efficient residential design and construction. Emphasis on products. Yearly subscription. Ned Nisson Cutter Information Corporation

37 Broadway, Arlington MA 02174, (617) 648-8700 (617) 684-1950 (fax).

Energy Source Directory: A Guide to Products Used in Energy Efficient Construction

Detailed listings, with photos, of hundreds of products used in energy-efficient construction. New for '93: icons identify products with recycled content and those that use alternatives to CFCs. (\$175/year.) Iris Communications, Inc. 258 East 10th Avenue, Suite E, Eugene OR 97401-3284, (503) 383-9353 (503) 484-1645 (fax).

Energywise Options for State and Local Governments

Center for Policy Alternatives 2000 Florida Avenue, NW, Suite 400 Washington, DC 20009, (202) 387-6030. Environmental Control Systems: Heating Cooling Lighting Fuller Moore McGraw-Hill, Inc., 1993 New York.

EPA Green Lights Program 401 M Street, SW Washington, DC, (202) 755-6650.

New Energy from Old Buildings Examples of conservation of "embodied energy" through preservation. The Preservation Press, 1981 National Trust for Historic Preservation.

HEALTHY INDOOR AIR QUALITY

Indoor Air Quality and HVAC Systems Comprehensive discussion of the relationship between HVAC equipment and indoor air quality. Primary focus is on commercial buildings. David W. Bearg Lewis Publishers/CRC Press, Inc., 1993 2000 Corporate Boulevard, NW, Boca Raton FL 33431, (407) 994-0555.

Indoor Air Review

The newspaper of the Indoor Air Quality industry. Newspaper-format periodical includes sections on lead, asbestos, and radon. Monthly newsletter: \$72/year. Dennis Melamed IAQ Publications, Inc. 4520 East-West Highway, Suite 610, Bethesda MD 20814, (301) 913-0115 (301) 913-0119 (fax).

RESOURCE-EFFICIENT PRODUCTS & MATERIALS

The Harris Directory. Updated Second Edition A database of over 2000 recycled content building materials. Stafford-Harris, Inc., 1995 1916 Pike Pl., Seattle WA 98101, (206) 682-4042.

Building with Junk and Other Good Stuff: A Guide to Home Building and Remodeling Using Recycled Materials Lots of good ideas for using scrounged and salvaged materials to build a house. Geared towards owner-builders. Jim Broadstreet Loompanics Unlimited, 1990 Box 1197, Port Townsend WA 98368.

Building with Recycled-Content Materials

An overview of the issues involved in the use of recycled-content and composition materials; includes sources of recycled-content products, a list of demonstration projects, and bibliography. 25 pages.

DPRA Environmental Consulting (Twin Cities, Minn.), Waste Alternative Consulting (Twin Cities), and The Center for Resourceful Building Technology (Missoula, Mont.) (612) 227-6500.

Buy Recycled Project

United States Conference of Mayors 1620 Eye St., NW, 4th Floor Washington, DC 20006, (202) 293-7330

Directory of Recycled Content Building and Construction Products

Clean Washington Center, 1992 2001 Sixth Avenue, Suite 2700, Seattle, WA 98121, (206) 464-7040.

The Sourcebook for Sustainable Design

Extensive listings in CSI format. A useful resource, especially for architects and specifiers. Less descriptive information than GREBE. (See Below.) Architects for Social Responsibility/Boston Society of Architects 52 Broad Street, Boston MA 02109-4301, (617) 951-1433.

Environmentally Responsible Building Products

National Park Service Denver Service Center, 1992 PO Box 25287, Denver CO 80225-0287, (303) 969-2130.

Guide to Resource Efficient Building Elements (GREBE)

A detailed listing of resource-efficient building materials. Especially strong in the area of alternatives to conventional wood products. Center for Resourceful Building Technology (CRBT) PO Box 100, Missoula MT 59806, (406) 549-7678.

Green Building Journal

Quarterly newsletter from Sustainable Development and Construction Initiative, Inc.

Gainsville, Florida, (904) 371-3718.

McRecycle USA Program

Region-specific database available on recycled content building materials. McDonalds Corporation, Environmental Affairs Department McDonalds Plaza, Oak Brook IL 60521, (708) 575-3000.

The Official Recycled Products Guide

American Recycling Market PO Box 577, Ogdensburg NY 13669, (800) 267-0707 or (315) 471-3258.

L

Resource Guide to Recycled Construction Products and Energy Efficiency City of Los Angeles Board of Public Works Integrated Solid Waste Management Office, 1992, (213) 237-1444.

Sustainable Building Sourcebook and The Green Building Program City of Austin Environmental and Conservation Services Department Austin, Texas, (512) 499-3504.

A Guide to Recycled Products: Building and Construction Products Metro Solid Waste Department, 1994 600 NE Grand Avenue, Portland, Oregon, (503) 797-1650.

WASTE MANAGEMENT

Builders' Guidebook to Reducing, Reusing and Recycling Residential Construction Waste in Wisconsin A basic manual of about 20 pages. Robert Walther and Jon Udell University of Wisconsin - Madison Enterprise Center, 1993

Madison, Wisconsin.

C & D Debris Recycling

A periodical covering current state of the commercial recycling industry. 29 N. Wacker Drive, Chicago, IL 60606, (312) 726-2802.

Characterization of Construction Site Waste

A summary of waste characterization audits on commercial and residential construction projects in Portland, Oregon. Thirty pages. Metro Solid Waste Department, 1993 600 NE Grand Avenue, Portland, Oregon, (503) 797-1650.

Construction Materials Recycling Guidebook - A Guide to Reducing and Recycling Construction and Remodeling Waste Metropolitan Council of the Twin Cities Area, 1993 (612) 432-7038.

Construction Site Recycling

A short manual covering residential construction, about 25 pages. National Association of Home Builders Washington, DC, (800) 368-5242.

Construction Waste and Demolition Debris Recycling - A Primer Comprehensive document of about 100 pages. Solid Waste Association of North America, 1993 Silver Spring, Maryland, (301) 585-2898.

Construction Waste Management

Recommendations for reducing construction waste, about 20 pages. National Association of Home Builders Research Center, Draft 1994 400 Prince George's Blvd., Upper Marlboro, MD 20772 (301) 249-4000 (301) 249-0305 (fax).

Resource Efficient Building

A good resource for formulating a reuse/salvage/recycling plan. Particularly interesting is the information regarding construction job-site recycling. Metro Solid Waste Department 600 NE Grand Avenue, Portland OR 97232-2736, (503) 797-1650.

Resource Efficient Building: Reducing Materials Use, Toxicity and Waste in Design and Construction

WRITAR, LHB Engineers and Architects and the Center for Residential Building Technology, March 1995

4600 West 77th Street, Suite 302, Minneapolis, MN 55435, (612) 832-8971.

Making a Molehill Out of a Mountain I (1990) and Making a Molehill Out of a Mountain II (1991)

Studies of types of wastes generated from residential construction in Toronto and suggested waste reduction and recycling procedures, about 30 pages each. Toronto Home Builders' Association, North York, Ontario, (416) 391-3445.

HAZARDOUS WASTE

Catalogue of Hazardous and Solid Waste Publications

A list of frequently requested documents on hazardous and solid waste, with information on how to order documents. Over 200 pages. U. S. Environmental Protections Agency, 7th edition, 1994 Resource Conservation and Recovery Act Hotline, (800) 424-9346.

Construction Contractors' Environmental Risk Management Procedures Manual

Excellent coverage of legal and other issues. Associated General Contractors of America, 1995 1957 E Street, NW, Washington, DC, (202) 393-2040.

Waste Audit Study: Building Construction Industry

Detailed report on hazardous waste from construction. About 100 pages. California Department of Health Services, Alternative Technology Division, 1990 Sacramento, California, (916) 322-3670.

-• .